

20/9/16

Development Strategy 2016-2021 South Derbyshire Economic

South Derbyshire Economic Development Strategy 2016-2020

Contents

	-
Foreword	3
Executive Summary	4
Introduction	6
Recent Events	8
Overview	11
Way Forward	15
Vision, Objectives and Ambitions	21

Appendices

1. Strategy Development	26
2. South Derbyshire Wards	27
3. Structural Changes	28
4. Policy Context	30
5. Statistical Overview	42
6. Key Sectors	53
7. Strengths and Weaknesses	58
8. Strategy Implementation	65

Acknowledgements

The Economic Development team at South Derbyshire District Council would like to thank all those who have participated in the development of this Strategy.

Further Information

Economic Development, South Derbyshire District Council Civic Way, Swadlincote, Derbyshire, DE11 0AH, United Kingdom Tel: +44 (0) 1283 595755 Fax: +44 (0) 1283 595720 Email: economic.development@south-derbys.gov.uk Web: www.south-derbys.gov.uk Page

Foreword

South Derbyshire District Council's Corporate Plan 2016-2021 sets out a Vision to make the District a better place to live, work and visit. 'Progress' is one of its four key themes and central to this is the continued support and development of the local economy.

The South Derbyshire Economic Development Strategy will directly contribute to the achievement of the Progress objectives. These focus on economic development, inward investment, The National Forest, tourism and town centre growth.

In order to further build on our significant achievements, the Council will continue to help grow and diversify our strong local economy to keep South Derbyshire well and truly open for business. This includes harnessing the potential of The National Forest.

We will maximise opportunities for the future by encouraging the formation of new enterprises as well as the continued growth of existing businesses, helping to increase visitor spend, and attracting inward investment.

Cllr Bob Wheeler Leader, South Derbyshire District Council

Executive Summary

The Economic Development Strategy aims to set out an understanding of the economic challenges and opportunities currently facing South Derbyshire and to put forward a vision for the further development of the District.

Whilst production of the Strategy has been led by the District Council, it sets out a common understanding and vision that has emerged from research and consultation with all interested parties.

South Derbyshire has experienced a period of strong growth, with increasing numbers of jobs and low levels of unemployment. In the coming years, the area's economy will face a number of unique challenges:

- Maintaining the success of the manufacturing sector South Derbyshire has one of the highest concentrations of employment in manufacturing in the UK, with products exported around the world; In contrast to most other areas of the country, the District has retained a major manufacturing sector. The challenge will be to provide the conditions for growth, address constraints, enhance productivity, and maintain the sector's success in an increasingly challenging global marketplace. This will avoid a dependence on public and service sector employment, predominantly located in larger centres in neighbouring areas.
- Accommodating high levels of **population growth** South Derbyshire has had one of the fastest growing populations in the country over the last decade; This will continue, with extensive areas of new housing planned. The challenge will be to facilitate the provision of many more jobs, and a range of employment opportunities that are accessible locally to a rapidly growing workforce. This will avoid worklessness or higher levels of commuting and associated congestion.
- Maximising the potential of **The National Forest** South Derbyshire is at the heart of The National Forest, a unique national initiative to create a new forest in one of the least wooded areas of the country. Millions of trees are being planted, creating an attractive environment and quality of life. The challenge will be to use the Forest as a basis to grow business sectors such as tourism, forestry and low carbon, particularly where they will support businesses in the countryside. This will avoid a decline in jobs and services in rural areas.
- South Derbyshire will also share some **economic development challenges** common to many areas, including: Changing shopping habits will continue to impact upon town centre vitality; Persistent pockets of deprivation and small numbers not currently engaged in the labour market; Shortcomings in connectivity in both urban and rural areas; and, Raising aspirations and work-readiness amongst some young people.

The Economic Development Strategy will aim to address these challenges and opportunities through the following Vision, Objectives and Ambitions.

Vision: A more prosperous, better connected, increasingly resilient and competitive economy will make South Derbyshire a better place to live, work and visit at the heart of The National Forest.

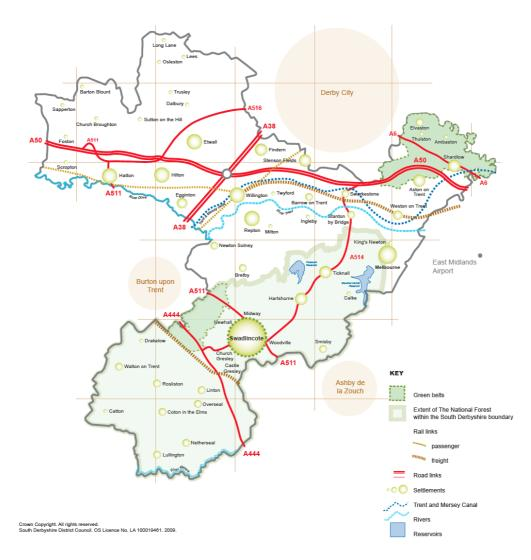
BUSINESS	Business support, access to finance & innovation
1.	To attract new inward investment , plus reinvestment by existing businesses
2.	To provide business support , advice and signposting including to financial, exporting, innovation and other assistance
3.	To promote the development of the area's key sectors , such as manufacturing and tourism
SKILLS	Recruitment, employment & skills
4.	To work with businesses to meet their workforce needs , raising skills levels and productivity
5.	To address employability barriers, such as work- readiness, and the accessibility of work and training
6.	To equip young people with the skills and resources to realise their potential, promoting entrepreneurship and matching their aspirations with knowledge of the local economy
INFRASTRUCTURE	Infrastructure for economic growth
7.	To provide a range of employment sites and premises, and pursue associated infrastructure improvements
8.	To seek improvements to access and connectivity – both transport links, sustainable travel modes and services, and superfast broadband and mobile telephone coverage
9.	To support vibrant town centres as commercial, community and service centres

The actions of the Economic Development Strategy are expressed as Ambitions. This reflects the fact that the majority are dependent upon the joint commitment of the public, private and voluntary/community sector organisations operating in South Derbyshire. In some instances, they will also be dependent on securing external funding.

Whilst some of the actions envisaged are core activities of the District Council, the majority will be undertaken in partnership with other organisations. As such, the key delivery vehicle for the Economic Development Strategy will be through the South Derbyshire Partnership and in particular the Sustainable Development Group.

Introduction

South Derbyshire, located in the centre of England, includes the rolling countryside to be found in the valleys of the Rivers Trent and Dove - with historic settlements, including Melbourne, Ticknall and Repton – and the market town of Swadlincote. In the north of the District, Shardlow on the Trent & Mersey Canal is one of only two inland canal ports to survive largely intact. The map below shows the position of the District in the sub-region.



The District is also at the heart of The National Forest where, in twenty-five years, almost 8.5 million trees have already been planted. As Britain's boldest environmental project, this is a 'forest in the making' where part of the nation's future heritage is being created - providing an extensive green link between the ancient forests of Charnwood and Needwood. The dramatically changing landscape is bringing economic, environmental and social benefits through the creation of woodland sites and attractions for local people and visitors alike. Around one third of The National Forest is within South Derbyshire District.

As such, South Derbyshire is a largely rural district, covering an area of approximately 34,000 hectares (340 sq km) with a population of 99,300 (ONS Mid 2015 Estimate). To the north, the District adjoins the city of Derby and to the north

west stretches towards Ashbourne and the Peak District. The town of Burton upon Trent in East Staffordshire lies immediately to the west where the Rivers Trent and Dove create the county boundary. On its eastern side South Derbyshire extends from the River Derwent to the east of Derby, south along the Trent and then adjoins Leicestershire, bordering Donington Racetrack and East Midlands Airport. The southern boundary is shared with the counties of Leicestershire and Staffordshire.

South Derbyshire is steeped in history with stately homes scattered across its hills and valleys. The jewel in the crown is Calke Abbey, the second largest country house in Derbyshire after Chatsworth; Calke is hidden from public view as befitted the home of a reclusive family and offers a fascinating mixture of finery and faded splendour.

The main population and employment centre of the District is Swadlincote (approx. 40,000), with other sizeable settlements being the attractive Georgian town of Melbourne and the villages of Hilton, Hatton, Repton and Willington. For many years Swadlincote was important for mining and pottery manufacture due to its location on the South Derbyshire Coalfield. However, in the latter part of the 20th Century these industries declined dramatically. Today, South Derbyshire boasts a range of new industries and has the fastest growing population in the county and one of the fastest growing populations nationally.

In recent years significant new housing development has taken place in both Swadlincote and Hilton. These settlements are continuing to expand, together with new home construction at Drakelow and on the edge of Derby City. The main concentration of businesses may be found in Swadlincote which has a number of established business parks including Tetron Point. Other focuses include Melbourne, Hilton, Hatton and Shardlow. Additional employment land has recently been allocated adjacent to the business parks at Dove Valley Park (Foston) and Infinity Park (Sinfin), close to the A50.

The Trent Valley provides a natural transport corridor across the District giving good access to the regional and national road and rail network. There is a passenger rail station at Willington on the Birmingham-Derby line and a network of freight lines that once served coal-fired power stations in the area. The A50 passes through the District providing an east-west link between the M6 and the M1/M42.

The economy of the north of the District is very much inter-linked with that of the city of Derby, whilst Swadlincote and the southern parishes relate much more closely to the adjacent settlements of Burton, Moira and Ashby.

Recent Events

South Derbyshire emerged from the economic downturn relatively quickly and has gone on to experience positive growth over the last few years. Reinvestment by the District's major employers, continued inward investment and a dynamic small business sector have been key features of the recovery. This has been aided by a range of economic development activities led by organisations in the public and voluntary/community sectors, including the growth of The National Forest.

Economic development events in South Derbyshire over the last few years have included the following:

Business

- Continued development of South Derbyshire's major international companies including the introduction of the Toyota Auris hybrid model at Burnaston, expansion of the range manufactured at JCB Power Systems at Foston to include a 6 cylinder engine, and construction of a new coffee production facility at the Nestlé plant in Hatton.
- Expansion of tree coverage within The National Forest to 20% (originally 6%); accompanied by a growth in visitor accommodation and facilities.
- The growth of Swadlincote's larger businesses including Dellner (rail components), Keystone (construction products), and Brunel Healthcare (vitamins and minerals).
- Expansion of the accredited Swadlincote Tourist Information Centre's activities, including the popular "What's On" guide.
- Growth of The National Forest & Beyond destination marketing campaign The National Forest attracted a record 7.8 million visitors in 2014, generating £373.8m of visitor spend and supporting some 4,842 jobs.
- £500,000 investment in Sharpe's Pottery Museum, including a new café extension, outdoor play area, 'Story of The National Forest' gallery and repairs to the historic kiln.
- A number of significant investments into the Melbourne area, including The One Off design agency and DG Light Haulage.
- Introduction of the South Derbyshire Business Advice Service providing free impartial one-to-one advice and 'Thinking of Starting a Business?' workshops for prospective entrepreneurs.
- Development of a town centre markets and events programme in Swadlincote including the introduction of a farmers' market and a Christmas market, plus individual events such as the 2020VISION photography exhibition, pancake races and Diamond Jubilee lunch, together with support for others' events such as the Festival of Transport, International Food & Drink Festival and Scarecrow Hunt.
- Development of the Tractivity inward investment system to provide an online property database, and gather information for the Vacant Commercial Property Bulletin and Investment Gazette.
- Introduction of business breakfasts and events to raise awareness of advice and support, and workshops to develop the skills of owners/managers.
- Introduction of the annual Business Awards including a gala awards evening.
- Award of Assisted Area status for three wards in South Derbyshire for the period 2014-2020 (Etwall, Stenson and Willington & Findern).

- Inward investment successes including Nampak Plastics at Dove Valley Park, Advance Lighting at Hilton Business Park and Clipper Logistics at Tetron Point Business Park.
- Delivery of a programme of support for independent retailers including advice and training, together with promotion of the town centre businesses and markets, including introduction of reusable Swadlincote 'shop local' bags.
- Creation of the 75 mile National Forest Way long distance footpath from the National Memorial Arboretum in Staffordshire to Beacon Hill Country Park in Leicestershire, plus numerous other footpaths and cycleways.
- Public and private investment in new and improved visitor attractions and activities, including at Rosliston Forestry Centre, Mercia Marina, Swadlincote Golf Centre, Swadlincote Ski & Snowboard Centre, Calke Abbey, Trent Adventure and the Apex indoor climbing centre.
- Award of 'Portas' Our Town First funding to Swadlincote town centre, enabling a range of retailer support activities to be undertaken.

Skills

- Renaming of Burton College and the establishment of Burton & South Derbyshire College's Swadlincote campus and Construction Academy.
- The loss of several long-standing employers during the economic downturn, though with the availability of their former premises facilitating the attraction of new businesses.
- Introduction of Jobs & Careers Fairs enabling jobseekers to meet prospective employers and have-a-go at new skills with training providers, whilst school children can learn about careers and businesses in the area.
- Delivery of employability activities to assist unemployed residents into work, in partnership with local community organisations, through the Work Club and ALICE projects.
- Creation of the South Derbyshire Young Enterprise challenge, aiming to raise aspirations and aid student's future transition from education into independent living and employment developing life skills through working as a team to set up and run a small enterprise from a market stall.
- Delivery of the Raising Aspirations project working intensively with secondary school pupils at risk of failing to reach their potential through, for example, mentoring, positive role models, work placements, aspirational employer visits and raising awareness of employment and training opportunities.

Infrastructure

- Implementation of £2.3 million of town centre public realm improvement works in Swadlincote, including the redesign of The Delph public square and historic West Street together with a number of the adjoining pedestrian links.
- Delivery of a £250,000 environmental improvement programme to key arterial routes and town centre gateways in Swadlincote, including tree planting and business frontage improvement grants.
- Large scale private investment in Swadlincote town centre including 'The Pipeworks', a 110,000 sqft retail and leisure scheme, the rebuilding of an expanded Sainsbury's superstore and a number of residential projects.
- Consistently high levels of house building focused upon the southern periphery of Derby, at Hilton and in Swadlincote, including a new neighbourhood centre at Castleton Park.

- Construction of William's Yard in Melbourne, a small mixed use scheme of shops and offices successfully integrated into the Georgian town centre.
- Completion of the Business Navigator scheme which provided business security and resource efficiency advice to companies to help them reduce their overheads and environmental impact.
- Continued investment in the fabric of Swadlincote town centre's historic buildings, including the reinstatement of traditional shop fronts.
- Creation of The National Forest Walking Festival attracting visitors to enjoy a package of walks led by local community groups and promoting the history, ecology and attractions of the area.

Overview

Strengths, Weaknesses, Opportunities and Threats

The Appendices contain an in-depth review of current issues in South Derbyshire based upon research, survey work, consultation and analysis of data sources. A very brief overview of the findings may be found below.

STRENGTHS	WEAKNESSES
 Manufacturing sector, including skills base and supply chain Central location in country/in road network/to markets/to workforce catchment Available employment land Presence of multi-national businesses Tourism assets eg Calke Abbey High levels of economic growth/ activity 	 Swadlincote town centre; Proximity of larger centres Connectivity – transport/ broadband Out-commuting and congestion Work-readiness Accessibility of jobs and training Persistent pockets of deprivation; Groups outside the labour market Range of employment within the District
OPPORTUNITIES	THREATS
 The National Forest, canals Proximity to Airports/Donington Racetrack/Infinity Park Enterprise Zone Growing sectors including logistics and tourism 	 Population growth/jobs needed Infrastructure limitations; Limited investment Dependence on one employer Workforce skills/skill shortages in some specific roles Climate change issues and impacts

South Derbyshire has experienced a period of strong growth in recent years, with increasing numbers of jobs and low levels of unemployment. Following the global economic downturn of 2008-13 and the UK's decision in 2016 to leave the European Union, future economic predictions are difficult to make with any certainty.

If national trends are followed, employment growth will be primarily led by the wholesale & retail trade, professional scientific & technical, and administration & support services sectors, with numbers of manufacturing jobs falling. However the District has not always followed general trends in the past.

Due to its location, the District will be heavily influenced by the fortunes of neighbouring settlements, in particular Ashby, Burton and Derby. It will also be impacted by the plans of major employers in the wider area such as East Midlands Airport and Rolls Royce.

Whilst the future is uncertain, it will undoubtedly be a period of continuing growth, transition and change in South Derbyshire with the creation of extensive new areas of housing, employment and forest. As a result, South Derbyshire's economy will face a number of unique challenges in the coming years.

Manufacturing

Maintaining the success of the manufacturing sector – South Derbyshire has one of the highest concentrations of employment in manufacturing in the UK, with products exported around the world; In contrast to most other areas of the country, the District has retained a major manufacturing sector. The challenge will be to provide the conditions for growth, address constraints, enhance productivity and maintain the sector's success in an increasingly challenging global marketplace. This will avoid a dependence on public and service sector employment, predominantly located in larger centres in neighbouring areas.

There are some 250 businesses in the District engaged in manufacturing. These range from micro businesses to some of the largest companies in the world. They include particular concentrations in transport equipment manufacturing, associated with the planes, trains and automobiles industries of the Midlands, food & drink with links to the brewing industry in Burton upon Trent and construction products with origins in minerals extraction. Labour productivity in South & West Derbyshire is the second highest in the East Midlands, though slightly below the national average.

In the context of a changing economy, there will be a need to assist the transition process. New businesses in growing industries will need to be established and existing businesses assisted in diversifying into new products and technologies. This will require re-skilling amongst some existing employees and a more general raising of skills levels amongst the local workforce to reflect the growing demands of employers and the need to raise productivity.

Population Growth

Accommodating high levels of population growth – South Derbyshire has had one of the fastest growing populations in the country over the last decade; This will continue, with extensive areas of new housing planned. The challenge will be to facilitate the provision of many more jobs, and a range of employment opportunities that are accessible locally to a rapidly growing workforce. This will avoid worklessness or higher levels of commuting and associated congestion.

The population of the District grew by some 13,000 between 2001-2011 (+15.9%, England +7.9%) making South Derbyshire the fifth fastest growing area outside the South East. Following the Census in 2011 the population is estimated to have grown by a further 1,000 per annum between 2011-15 to reach 99,300 (Nomis, 2016).

In the coming years South Derbyshire will accommodate not only its own growth but much of that of the City of Derby. Over the period 2011-2028 the adopted South Derbyshire Local Plan (Part One) will see at least 12,618 dwellings constructed in the District, focused on Swadlincote/Drakelow and the fringes of Derby City.

The outlook suggests that by 2030 the District's population will reach over 110,000 - driven primarily by migration. Some new residents will already have employment whilst other will be seeking opportunities in a fast growing area. Clearly this raises concerns about changing commuting patterns and increased usage of private vehicles in an area that already has a high number of car users and limited public transport services or sustainable travel options.

In order to meet job demands locally there will be a need for employment growth within existing businesses, together with the attraction of new inward investment and reinvestment by existing foreign direct investors. This will require the availability of attractive premises and employment sites that can compete with other localities.

There will also be a need to pursue a greater range of employment opportunities, such as a growth in the 'knowledge economy' (managerial and professional roles), which would also help to create a stronger, more diversified local economy. Some communities may need assistance in terms of, for example improving skills and travel options, to ensure that the benefits of job creation are felt locally - with good road links businesses in the District can access a large workforce catchment extending into neighbouring areas.

The National Forest

Maximising the potential of The National Forest – South Derbyshire is at the heart of The National Forest, a unique national initiative to create a new forest in one of the least wooded areas of the country. Millions of trees are being planted, creating an attractive environment and quality of life. The challenge will be to use the Forest as a basis to grow new enterprises (or diversify existing businesses) in sectors such as tourism, forestry and low carbon, particularly where they will support businesses in the countryside. This will avoid a decline in jobs and services in rural areas.

The National Forest is the key economic development initiative impacting upon South Derbyshire and one of the country's most ambitious environmental projects. It is transforming 500 square kilometres of the Midlands including parts of Derbyshire, Leicestershire and Staffordshire. The area encompasses a variety of landscapes including the ancient forests of Needwood and Charnwood and parts of the industrialised Midlands Coalfield and Trent Valley. The aim of the National Forest Company is to create a mosaic of land uses and activities, framed by 33% woodland cover, that will enhance the environment and economy of the area and improve the quality of life for residents.

The Forest area encompasses about half of South Derbyshire District but the impact is felt throughout. The Forest is also a driver for physical change in the southern part of the District and the former South Derbyshire Coalfield. The Forest has helped to address the physical legacy of past industries - reclaiming land, creating an attractive environment and changing perceptions of the area. To date woodland cover has increased from 6% to 20% of the area, and visitor facilities, both new and improved, and public access to the countryside has grown rapidly.

The Forest is creating opportunities for the growth and development of small and medium-sized businesses, facilitating farm diversification and supporting new sources of income and employment in rural areas. As the Forest develops, the potential for new business and employment creation will be felt most directly in the visitor and woodland economies. Opportunities in the woodland economy range from nurseries, timber production and forestry contracting through to the processing of wood products and the use of wood fuel for heat and power generation. Meanwhile tourism and leisure opportunities are developing far quicker than anticipated, including attractions, overnight accommodation (of all types), heritage and wildlife sites, events and festivals, and food and drink outlets, together with the benefits for

the sustainability of rural services and vitality of town centres arising from visitor usage.

There are opportunities to exploit the economic development potential of the Forest further, for instance, as a catalyst for the development of new businesses in environmental technologies or to use the increasing attractiveness and awareness of the Forest as an attactor for inward investment.

Economic Development Challenges

South Derbyshire will also share some economic development challenges common to many areas, including: Changing shopping habits will continue to impact upon town centre vitality; Persistent pockets of deprivation and small numbers not currently engaged in the labour market; Shortcomings in connectivity in both urban and rural areas; and, Raising aspirations and work-readiness amongst some young people.

Deprivation levels in the District have fallen in recent years according to the Indices of Deprivation. However District-level indicators mask some persistent issues that have been hidden by a more wealthy and skilled incoming population, often commuting to work outside of South Derbyshire. Some long-standing areas and groups remain disadvantaged but are now less visible, with pockets of deprivation persisting in both urban and rural areas of the District. Unemployment is low but there are significant numbers of residents with a disability or illness (or acting as a carer) preventing them from seeking paid employment, though levels are notably below the national average.

The Indices of Deprivation reveals that within the Swadlincote urban area, there are several neighbourhoods experiencing significant levels of deprivation relating to employment, education & skills, and low incomes affecting children. In some cases, deprivation levels in these areas have relatively worsened in recent years. A number of rural parts of the District have significant levels of deprivation in terms of barriers to housing & services. This reflects typically higher house prices and greater distances to services such as shops, schools and GP surgeries.

Way Forward

The way forward will be to build on South Derbyshire's assets and strengths whilst addressing its weaknesses and future challenges. These may be grouped in terms of business, skills and infrastructure.

Business

In order to cater for a growing population, redress high levels of out-commuting and replace employment that is being lost in declining sectors, the District will need to attract inward investment (and reinvestment by existing investors). South Derbyshire has a successful track record as a destination for relocating businesses to build upon. This will also help to diversify the local economy and add to its robustness.

South Derbyshire has a range of advantages including its central location, road and rail links, land availability and proximity to airports. There is scope to develop this further through the promotion of The National Forest brand and 'lifestyle' as a unique selling point and means of attracting more businesses that can offer higher skilled employment in the knowledge economy. There is also scope to actively target growth sectors, to attract supply chain companies connected with existing major businesses and to pursue tourism development, associated with East Midlands Airport and The National Forest.

A number of key business sectors have been identified in South Derbyshire based upon their current importance and/or future potential – Transport equipment manufacturing, Construction, Food & drink, the Visitor economy and Transport & logistics. In each instance the area boasts a particular competitive advantage.

Transport equipment manufacturers are able to build on the presence of an extensive base of workforce skills and supply chain businesses. Construction companies benefit from immediate access to raw materials, building product manufacturers and a Construction Academy training future employees. Food & drink operators profit from the District's numerous agricultural businesses and proximity to the brewing industry in Burton upon Trent with its associated processing expertise. Visitor economy enterprises are supported by the rapid development of The National Forest as a major tourist destination with a joint marketing campaign. Transport & logistics operators are drawn by the District's central location in the country, with lower operating costs and business parks adjacent to the national road network and close to East Midlands Airport.

The South Derbyshire key sectors relate closely to the Local Enterprise Partnership's priority sectors and may be promoted as drivers of the local economy and the basis for the creation of support structures and development of supply chains. Sectors operate at different scales ranging from a grouping of tourism operators across The National Forest through to transport equipment manufacturers collaborating across the Midlands.

South Derbyshire's local economy is undergoing transition, with general trading conditions becoming increasingly uncertain, dynamic and competitive. This gives rise to a need to support modernisation, diversification and growth amongst indigenous businesses and explore means of supporting the formation of new businesses. Small and Medium-sized Enterprises (SMEs) will continue to fulfil a vital role in the local

economy and in future job creation. Meanwhile, supporting their efforts to increase productivity will enhance the competitiveness of companies' products and services in domestic and international markets.

Small business survival and growth is based upon sustaining competitive advantage. This can be assisted through the sharing of ideas and good practice and pursuit of innovation. An innovation may just be new to the business concerned or be a totally new product, process or service. Innovation and the sharing of good practice can be encouraged through, for example, the provision of business advice, exploitation of ICT, development of businesses/management skills, access to specialist advice and the establishment of links with Higher Education institutions and centres of excellence.

Small businesses may lack the time or the in-house expertise to take advantage of opportunities or address challenges. Business support services can provide expert advice and signpost specialist assistance on subjects ranging from innovation and exporting to financial assistance and resource efficiency. Businesses also benefit from a fair and consistent approach to business regulation, for example, in health & safety.

Business continuity is of increasing importance for enterprises of all sizes, with climate change issues and impacts a growing concern. The UK's climate change risk assessment highlights a number of issues specific to the East Midlands including: Increases in the frequency of flooding, affecting the operation of businesses and critical infrastructure; Summer overheating potentially contributing to heat-related health problems; and, Reductions in water availability, particularly during the Summer, leading to more frequent water use restrictions. Businesses will also need to adapt to national policy making aiming to reduce carbon dioxide emissions and promote low carbon and renewable energy options.

Promotion of healthy and sustainable workplaces will become increasingly important with an ageing workforce. A healthy workplace can reduce accidents, sickness absence, staff turnover and costs whilst enhancing productivity and reputation, aiding recruitment. Improving workforce health and wellbeing can deliver significant benefits to the economy as a whole and particularly to small businesses where productivity is critical to survival.

The District has a key role to play in contributing to the realisation of the vision for The National Forest, as described in The National Forest Strategy 2014-2024, thereby maximising the benefits for the whole of South Derbyshire. The Forest provides a unique opportunity to support the development of new and diversification of existing rural enterprises, in a range of businesses from visitor accommodation to food & drink outlets, and from forestry contracting to wood fuel.

The National Forest can be a catalyst for a new nationally-recognised visitor destination if the growth in visitor spend can be maintained. The key will be to increase overnight stays and support the growth of the smaller visitor businesses that predominate in the sector. Meanwhile, East Midlands Airport offers great potential for in-bound and business tourism.

Skills

With a changing economy both locally and nationally, higher levels of workforce skills are expected to be fundamental to future economic prosperity, productivity and growth. Action is required to promote a culture of lifelong learning amongst individuals and a commitment to workforce development amongst employers. Central to this will be the development of vocational skills amongst both young people, for example through apprenticeships, and amongst adults in terms of up-skilling and retraining where skills have become out-dated. Training provision should be aligned with current skills shortages and the future needs of industries that are growing locally.

South Derbyshire's resident population has slightly above average levels of higher occupations but slightly below average higher qualifications. There are several neighbourhoods in the Swadlincote urban area that are amongst the 10% most deprived nationally in terms of education, skills and training.

Whilst levels of economic activity are high in South Derbyshire, exclusion from the workforce may arise from a combination of barriers, such as low levels of literacy or numeracy, poor health, or limited access to transport or childcare. Some three quarters of working-age benefit claimants in the District have an illness or disability, or are caring for someone with those conditions - though levels are below national averages.

The aim is to establish pathways back into employment. For those closer to the labour market this may be assistance with CV/interview preparation, confidence building or work experience. For others more intensive assistance is required that can provide a stepping stone into unsupported employment, through for example, the provision of training in community venues, the promotion of volunteering, and supported work within social enterprises. Increasingly basic literacy, numeracy and IT skills will be an essential requirement for even low paid employment.

Accessibility to both training and employment opportunities is a key issue in a semirural District. Resident's dependence on access to a private vehicle for travel to work is much higher than the national average. Public transport routes and services are limited, whilst businesses often prefer sites close to the main road network which are typically away from centres of population. Further, many companies operate shift patterns and weekend working that require travel outside of peak hours.

Accessibility issues encompass the needs of residents, workers, businesses and visitors and demand a range of improvements. Enhancing links between centres of population and employment growth would ensure that local residents benefited from inward investment attracted to the District. However, in many cases new public transport services are unlikely to be commercially viable, at least in the short term, and will require public or private subsidy.

The prospects of the District's young people have been a major concern in recent years, with a number of the area's secondary schools experiencing challenging times. From an economic development perspective, the key issues concern careers advice and work readiness. At times, there is an apparent mismatch between the career choices and course selections of young people and the qualified employees sought by local businesses. This can result in disillusionment amongst young people and the frustration of persistent skills shortages for employers. The aim is to equip young people with the skills and resources to realise their potential, matching their aspirations with knowledge of the local economy and growing sectors. Traditional attitudes to training and employment amongst pupils or parents may no longer reflect local economic circumstances. Encouraging a cultural change that raises expectations where necessary and links these to the area's future employment opportunities will enhance the long term prospects of young people.

Employers frequently cite a lack of work readiness or employability skills amongst school leavers, leading to a reluctance to take on and train young people. This can encompass reliability and motivation, literacy and numeracy, as well as initiative and team working. These can be addressed by informing expectations and enhancing understanding of the workplace through for example company visits, industry projects with employers and work experience placements. Promoting entrepreneurship can be a valuable approach, encouraging an awareness of business skills and multi-disciplinary teams and roles, together with associated career options, that will be valuable regardless of whether pupils subsequently decide to become self-employed.

Infrastructure

New employment land will be required to provide for a growing workforce and changing business demands. The District will need to ensure that it can offer a range of sites and premises to businesses, from high quality office parks through to small industrial starter units, in both urban and rural areas, together with the associated infrastructure.

Larger inward investors are attracted to the business parks along the A38 and A50 corridors, whilst the industrial estates in the urban areas often appeal to a more local relocation demand with employers keen to retain their skilled workforce. It will be crucial that both of these needs continue to be met through an adequate supply of available employment land. The local economy is changing and new business sectors will have different land use demands to those of the past. Further there will be a need to provide for both heavy industries and high quality office-based uses that may not be compatible.

New and existing business locations require good infrastructure provision, from road and rail, to utilities and broadband. Pursuing the co-ordinated provision of infrastructure will be a key factor in the attraction of inward investment. Whilst South Derbyshire is well connected to the national road network, links to Swadlincote itself are congested and infrastructure investment is required to open up brownfield land for new employment uses in a number of locations. In the north of the District growth is associated with the future expansion of Derby, including extensive new residential and employment land. In the south the development of The National Forest is radically changing the appearance and perceptions of the area, and attracting new housing and businesses.

Public intervention may be required if market failure is to be overcome with respect to some specific sites (eg for land reclamation or access improvements) and types of premises (eg smaller units) and to improve the appearance of the area. The development of some forms of provision such as managed workspace or enterprise centres are rarely viable as purely commercial projects. Meanwhile, appropriate smaller scale commercial development in rural areas can facilitate local employment creation.

A number of major infrastructure schemes are proposed including: a new River Trent crossing and bypass of the village of Walton-on-Trent opening up the former power station site at Drakelow for mixed uses; the Swadlincote-Woodville Regeneration Route, mitigating congestion at the 'Clock Island', creating a new arterial route and opening up adjacent development land in the Woodville Regeneration Area; and, the South Derby Integrated Transport Link opening up the Infinity Park Extension employment land and a number of housing sites to the south of the city. In addition, there are numerous smaller and pinchpoint schemes that would improve the local highway network.

Transport will undoubtedly be a key issue with increasing traffic volumes on the District's roads. There will be a need to improve public and sustainable transport systems/services and promote their usage, and to encourage movement of freight by rail or waterway wherever possible. Movement of goods is predominantly by road despite the fact that the District is well-served by rail infrastructure that could be adapted or upgraded to enable improved freight services.

Infrastructure improvements would help to reduce congestion and business constraints. They could also promote greater cycling, walking and car sharing for both commuting and leisure trips. Similarly, visitors to The National Forest would benefit from recreational walking and cycling opportunities, enhanced bus services to attractions, or the greater usage of rail links such as The National Forest Line (formerly 'Ivanhoe Line').

Connectivity is vital to modern business activity and with local improvements the District could maximise the potential of existing strengths such as its national road links and proximity to airports. Equally important are communication links and in particular mobile telephone and superfast broadband coverage. High broadband speeds are vital to businesses of all types and whilst improvements are being made though initiatives such as Digital Derbyshire, there is a need to pursue further enhancements.

South Derbyshire boasts a range of physical assets which can contribute to its future economic development, not least the attractive countryside based upon the valleys of the Rivers Trent and Dove. This is being complemented by The National Forest and its potential as a catalyst for a range of wood-related and tourism businesses. These new industries have the potential to redress the decline of employment in predominantly rural sectors such as agriculture, mining and power generation. Usage by visitors can also enhance the viability of rural services, such as Post Offices. As the Forest develops there will be increasing scope for new initiatives, for example in alternative sources of power generation, creative industries and sustainable construction.

The District also has numerous heritage assets such as Catton Hall, many relating to the area's past industries and offering scope for further tourism development, such as the Trent & Mersey Canal, Shardlow Inland Port and potentially the reinstatement of the Derby & Sandiacre Canal. Particular emphasis is placed on maximising the heritage potential of South Derbyshire's towns and rural centres.

Melbourne has a thriving Georgian centre with a range of independent retail and food & drink outlets that offer great potential for the attraction of additional visitors. The surrounding countryside is particularly attractive with the reservoirs at Foremark and Staunton Harold and a cluster of visitor accommodation and attractions including Calke Abbey and Melbourne Hall.

The appearance and vitality of town centres is fundamental to perceptions of the District and to the creation of a focus for community life. Swadlincote town centre is overshadowed by larger centres in close proximity. However, a number of significant investments in retail and leisure provision in recent years, ongoing improvements to heritage buildings, together with a rapidly growing and more prosperous local population and visitors drawn to The National Forest, offer potential for further improvement that will meet the needs and desires of the local community.

The Swadlincote Town Centre Vision was updated in 2012 and together with the public realm masterplan provides the basis for the collaboration of public and private sectors in the pursuit of an enhanced town centre. There is scope for significant retail, leisure, office and residential provision with substantial sites available within and adjacent to the town centre. Similarly, there is potential to recapture spending – in retail, leisure and food & drink - that is currently 'leaking' to neighbouring centres, through support for the town centre and its businesses.

Vision, Objectives and Ambitions

The Strategy's vision for economic development in South Derbyshire is as follows:

A more prosperous, better connected, increasingly resilient and competitive economy will make South Derbyshire a better place to live, work and visit at the heart of The National Forest.

The Economic Development Strategy will aim to address the identified challenges and opportunities through the following Objectives and Ambitions.

BUSINESS	Business support, access to finance & innovation
1.	To attract new inward investment , plus reinvestment by existing businesses
2.	To provide business support , advice and signposting including to financial, exporting, innovation and other assistance
3.	To promote the development of the area's key sectors , such as manufacturing and tourism
SKILLS	Recruitment, employment & skills
4.	To work with businesses to meet their workforce needs , raising skills levels and productivity
5.	To address employability barriers, such as work- readiness, and the accessibility of work and training
6.	To equip young people with the skills and resources to realise their potential, promoting entrepreneurship and matching their aspirations with knowledge of the local economy
INFRASTRUCTURE	Infrastructure for economic growth
7.	To provide a range of employment sites and premises, and pursue associated infrastructure improvements
8.	To seek improvements to access and connectivity – both transport links, sustainable transport modes and services, and superfast broadband and mobile telephone coverage
9.	To support vibrant town centres as commercial, community and service centres

The actions of the Economic Development Strategy are expressed as Ambitions. This reflects the fact that the majority are dependent upon the joint commitment of the public, private and voluntary/community organisations operating in South Derbyshire. In some instances, they will also be dependent on securing external funding.

BUSINESS Ambitions:	Indicative Actions	Key Partners Include
To attract new inward investment , plus reinvestment by existing businesses	Undertake investor marketing to raise the profile of South Derbyshire as a location for business, promoting available commercial land and buildings (eg vacant property bulletins, investor prospectus, attendance at trade shows, site guides)	DEP, Property Owners, Developers
	Operate an investor support service to assist potential investors, including maintaining an online commercial property database to promote vacant properties to expanding indigenous businesses and new businesses looking to relocate	DEP, Property Owners, Developers
	Work with partner agencies to attract foreign direct investors to the area and provide aftercare to investors once they have arrived	DEP, UKTI, Property Owners, Developers
To provide business support , advice and signposting to financial, exporting, innovation and other assistance	Provide an impartial business advice service that is free for businesses to access, assisting those thinking of starting a business through to established companies (eg one-to-one advice, workshops, peer-to-peer learning)	SDBAS Contractor, Business Assocs, D2N2 LEP
	Pursue better business regulation , ensuring a fair and consistent approach that is easier to access and understand (eg planning, health & safety, licencing, business rates) and promote good practice (eg resource efficiency, business continuity, flood prevention, climate change preparation, sustainable travel, workforce health)	D2N2, DCC, Business Assocs
	Proactively support financial measures that will assist smaller businesses (eg prompt payment of invoices, offering business rate relief, promoting local procurement, providing empty property relief)	Business Assocs
To promote the development of key sectors , such as manufacturing and tourism	Stage business events to raise awareness of assistance, and encourage networking and sector development	SDBAS Contractor, DEP, Business Assocs, D2N2 LEP
	Jointly undertake visitor destination marketing for The National Forest and beyond with partners to increase awareness of what South Derbyshire has to offer	Sharpe's Pottery Museum, NF&B, MPDD, Businesses
businesses and providing information about e	Operate an accredited Tourist Information Centre in Swadlincote, supporting visitor businesses and providing information about events, attractions, accommodation and travel to tourists, businesses and residents (eg What's On Guide, venue guide, corporate guide)	Sharpe's Pottery Museum
	Encourage the staging of public events and markets that will attract visitors and raise the profile of the area, in particular town centres (eg Swadlincote Markets, The National Forest Walking Festival)	Market Contractor, NFC, Business Assocs

KEY: D2N2 LEP – Derby, Derbyshire, Nottingham & Nottinghamshire Local Enterprise Partnership; DCC – Derbyshire County Council; DEP – Derbyshire Economic Partnership; MPDD – Marketing Peak District & Derbyshire; NF&B – National Forest & Beyond Partnership; NFC – National Forest Company; SDBAS – South Derbyshire Business Advice Service; UKTI – United Kingdom Trade & Investment

SKILLS Ambitions:	Indicative Actions	Key Partners Include
To work with businesses to meet their workforce needs , raising skills levels and productivity	Encourage employers to invest in workforce training and development and take-up available assistance (eg apprenticeships, ESIF-funded programmes)	Businesses, Training Providers, SFA
	Encourage developers of major housing sites to contribute to the development of the construction sector and skills locally	Developers, Training Providers, DWP, CITB
To address employability barriers, such as work-readiness, and the accessibility of work and training	Support community-based employability projects providing assistance to those seeking to enter or return to the labour market (eg volunteering, confidence building, CV writing, interview skills)	Voluntary & Community Organisations, DWP
	Promote connections between growing sectors and new inward investments, and unemployed individuals and deprived communities (eg Sector Based Work Academies)	DWP, Training Providers
	Pursue travel to work initiatives that improve access to training and employment, particularly for those without a car (eg car share and cycle hire schemes, out of hours public transport services, cycle and walking routes)	Businesses, EMEG, DCC, Developers, Public Transport Operators
To equip young people with the skills and resources to realise their potential, promoting entrepreneurship and matching their aspirations with knowledge of the local economy	Improve jobseeker's, parent's and young people's knowledge of the local economy and local employers, together with awareness of training and job opportunities in the area (eg jobs & careers fairs, guide to careers in the local economy)	Businesses, Schools, Training Providers
team working and business skills, and raising awareness of self option (eg competitions) Work with schools and businesses to raise aspirations, enhanced	Promote entrepreneurship through enterprise activities with local schools, improving team working and business skills, and raising awareness of self-employment as a career option (eg competitions)	SDBAS Contractor, D2N2 LEP, Schools, Market Contractor, Businesses
	Work with schools and businesses to raise aspirations, enhance employability skills and improve independent careers advice (eg improving access to work experience and developing interview skills)	D2N2 LEP, SFA, Schools, DCC, Businesses, D2 ESB

KEY: CITB – Construction Industry Training Board; D2 ESB – Derby & Derbyshire Employment & Skills Board; DWP – Department of Work & Pensions; EMEG – East Midlands Enterprise Gateway; ESIF – European Structural & Investment Funds; SFA – Skills Funding Agency

INFRASTRUCTURE Ambitions	Indicative Actions	Key Partners Include
To provide a range of employment sites and premises, and pursue associated infrastructure improvements	Ensure a supply of available employment land for all sizes and types of businesses, including appropriate sites in rural areas, and resist the loss of existing sites to other uses	Landowners, Derby HMA
	Pursue key infrastructure schemes with developers, funding and highways bodies to unlock sites, improve networks and reduce congestion (eg River Trent crossing/Walton by- pass, Swadlincote-Woodville Regeneration Route, South Derby Integrated Transport Link)	D2N2 LEP, DCC, Derby City, Highways Agency, Developers
	Maximise the economic development potential of publicly-owned property and explore opportunities to address unmet needs (eg small business units, enterprise centre, meeting space)	Public Bodies, Developers, Universities
	Maximise National Forest tree planting contributions as part of planning permissions for new developments	Developers, NFC
	Protect the area's natural and historical assets and continue to develop the tourism product (eg Rosliston Forestry Centre, Elvaston Castle, Sharpe's Pottery Museum, visitor trails)	NFC, HLF, FC, Sharpe's Pottery Museum, C&RT
To seek improvements to access and connectivity – both transport links, sustainable transport modes and services, and superfast broadband and mobile telephone coverage	Ensure new developments have good utility provision including superfast broadband and mobile telephone coverage, and seek improvements to existing poorly-served areas	Digital Derbyshire, Utility Providers, Developers
	Pursue the development of transport links and services between settlements and employment sites, service centres and visitor attractions for residents, commuters and visitors (eg cycleways, footpaths, cycle racks, changing facilities)	DCC, Developers, Businesses
To support vibrant town centres as commercial, community and service centres	Work with businesses to improve the vitality , profile and perceptions of the town centres (eg Shopping Guide, Wedding Fair)	Bus Assocs, Businesses, Swadlincote TIC
	Communicate to, and work with, the Community Safety Partnership to address any developing crime and disorder issues in the town centres (eg business security)	Bus Assocs, SSDP, Police
	Maintain high standards of street cleansing, landscape maintenance and accessibility, and offer free parking in town centres	Property Owners, Businesses
	Pursue building maintenance, signage, landscaping and public realm improvements in town centres, including frontage grant schemes (eg Swadlincote Townscape)	HLF, DCC, NFC, Property Owners

KEY: C&RT – Canal & River Trust; FC – Forestry Commission; HLF – Heritage Lottery Fund; HMA – Housing Market Area; SSDP – Safer South Derbyshire Partnership; TIC – Tourist Information Centre

Appendices

Appendix 1: Strategy Development

The development of the Economic Development Strategy was set out in a report to the District Council's Environmental & Development Services Committee on 19 November 2015.

Research

A questionnaire-based telephone survey of one hundred businesses in South Derbyshire was independently conducted, in partnership with Groundwork. A broad cross section of respondent businesses was achieved, with a mix of geographical location, size and sector. Further responses were received via the option to complete the Business Survey online. In parallel a review of relevant policy documents was undertaken, together with an analysis of existing studies and socio-economic data.

Issues Paper

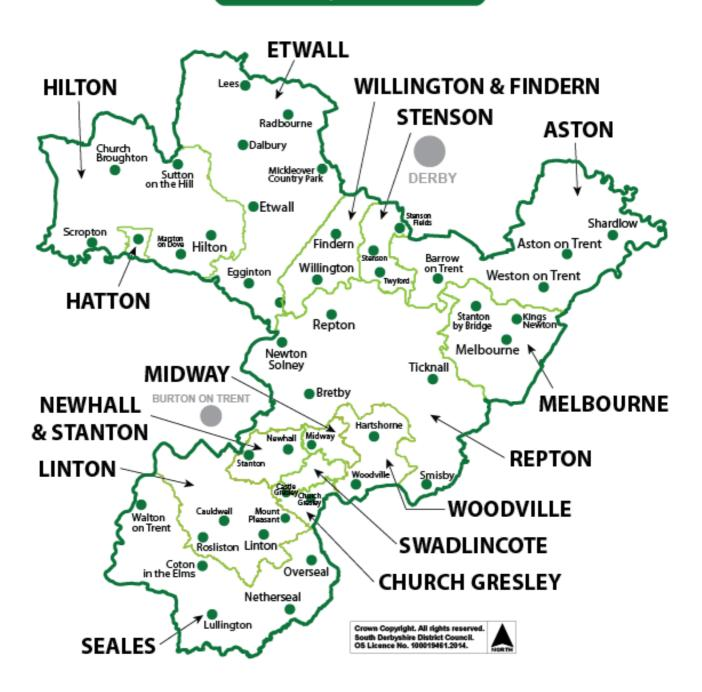
The findings of the desk research and Business Survey were combined to create an Issues Paper outlining the emergent issues for the new strategy. These were presented to Members and used as the basis for workshops with businesses and partner organisations. The Issues Paper was also made available for public comment via the website. The aim was to test the findings, to identify any issues that had been overlooked and to consider actions that would address the challenges.

Adoption

The research and findings were then used to update the Strategy document. On XXXX 2016 the new 2016-2010 Strategy was adopted by the District Council's Environmental & Development Services Committee.

Appendix 2: South Derbyshire Wards

WARD BOUNDARIES May 2015



Appendix 3: Structural Changes

The global economic crisis commencing in approximately 2008 and change in national government in 2010 led to austerity measures and a dramatic restructure of the national, regional and local agencies involved in economic development.

Structural and organisational changes in economic development impacting upon South Derbyshire over the last few years have included:

- A decline in available public funding led to a reduction in the activities of a range of organisations such as the Derbyshire Economic Partnership (formerly Derby & Derbyshire Economic Partnership sub-regional strategic partnership); Visit Peak District & Derbyshire destination management organisation (or 'tourist board'); and, the Groundwork environmental organisation.
- Introduction of Local Economic Partnerships, including 'D2N2' covering Derby, Derbyshire, Nottingham and Nottinghamshire. Local Enterprise Partnerships are 'locally-owned' partnerships between local authorities and businesses. They play a central role in deciding local economic priorities and undertaking activities to drive economic growth and create local jobs. These partially replaced the former Regional Development Agencies, including East Midlands Development Agency and its subsidiary East Midlands Tourism.
- The Local Enterprise Partnership plays a role in allocating funds such as the European Structural & Investment Funds and the Local Growth Fund, which supports investment in economic development infrastructure (eg broadband, road and rail). This is one of a number of new forms of financial assistance introduced by the Government to support public and business investment, including the Regional Growth Fund which provided grants and loans to businesses.
- Introduction of 'Growth Hubs' based on Local Enterprise Partnership areas to signpost businesses to support services. The D2N2 Growth Hub aims to improve the ability of businesses in the area to value and engage appropriately with business service providers (public or private), and to help business service providers to improve their offer. The Business Link advice service along with other business support activities, such as the Manufacturing Advisory Service, have ended.
- Introduction of the Skills Funding Agency supporting skills training for further education, working with colleges, private training providers and employers. This has replaced the former Learning & Skills Councils and a number of other agencies involved in training and education. The Government has also sought to expand apprenticeships, through the National Apprenticeship Service.
- Formation of the D2 Derby & Derbyshire Joint Committee for Economic Prosperity bringing together the ten upper and lower tier local authorities of Derbyshire and Derby City. The Joint Committee aims to co-ordinate economic development activities at a strategic level across the County.

- Following the example of British Waterways becoming the Canal & River Trust, the National Forest Company has adopted charitable status. Its core activities are unchanged but it will have to operate more entrepreneurially and raise more income from other sources in the future. The National Forest destination marketing partnership has continued to promote the area to visitors.
- Creation of the 'Midlands Engine' bringing together eleven Local Enterprise Partnerships (LEPs) in the East and West Midlands, aiming to boost productivity, attract inward investment, increase connectivity and build a regional tourism offer. Key themes for collaboration include skills, innovation, promotion and finance for business. The Midlands Engine includes the Midlands Connect Partnership which will jointly develop a regional transport strategy with the Department for Transport.
- Restructure of the South Derbyshire Partnership and formation of the Sustainable Development Group. This is a theme group bringing together organisations from the public, private and voluntary/community sector in South Derbyshire involved in economic development and all related matters. The Sustainable Development Group is the District's principal economic development partnership. The Partnership's board and theme groups aim to co-ordinate the activities of the partners and focus on the achievement of the Sustainable Community Strategy.

Appendix 4: Policy Context

Following the structural changes outlined above, a range of new policy documents have been introduced. A number of the strategies impacting upon economic development in South Derbyshire are highlighted below, however these are only a selection of the wide range of relevant policy documents.

The Midlands Engine Prospectus (2015)

(Midlands Engine for Growth)

The Prospectus sets out an aim to improve the economy of the Midlands and the UK, deliver an enhanced quality of life for its citizens and communities and become a globally recognised driver of the economy.

There are five key themes where Midlands Engine stakeholders have agreed to collaborate formally to achieve their aims more rapidly:

• Promotion

The Midlands Engine will promote the region's strengths, assets and opportunities actively to key target domestic and overseas audiences. Its work will focus on sectors that provide the greatest opportunities for the region for inward investment. Alongside this, a consumer-focused campaign for the visitor economy will promote the highlights of the region, specifically around areas including heritage, culture, sport and food and drink. An efficient transport infrastructure will be vital for business and leisure tourism.

• Midlands Connect

The connectivity of the Midlands Engine will be central to its success. To address this, Midlands Connect will set out a credible long term transport investment strategy for the Midlands Engine. It will identify early investment to improve road and rail networks and explore how new technologies can increase capacity of existing transport networks.

• Innovation

The Midlands Engine will drive up business innovation, improving business productivity and competitiveness. Its universities and business will work together pan-regionally to bring forward innovations that support key sectors and drive this through the supply chain. The Midlands Engine will work with Government to identify where opportunities exist to further innovation activity across the Midlands Engine.

• Finance for Business

Supporting SMEs to grow will increase employment right across the Midlands and help to diversify the business base. SMEs can be a key source of innovation, and medium sized enterprises are crucial to developing local supply chains that support global brands. High levels of new company formation and survival are indicative of a strong entrepreneurial culture and ethos within the business and wider community.

Access to appropriate sources of finance is essential for businesses to reach their full

growth potential and to facilitate the survival of new business start-ups. The Midlands Engine will address this by offering a single and substantial access to finance proposition.

Skills

The availability of a strong talent pool is crucial to enable employers to improve their productivity and grow more quickly. In response to this, the Midlands Engine will work to ensure that the employer base links closely with skills providers and skills provision is tailored to employer demand. This also includes helping its future workforce understand the nature of upcoming employment opportunities and the skills levels these demand.

Building on established partnerships and creating new ones, the Midlands Engine will encourage employers and employees to work closely with skills providers. This will enable clearer skills pathways to develop, and it will encourage more people to take up an apprenticeship and more businesses to take on an apprentice. The Midlands Engine will support and promote best practice across the region.

Strategic Economic Plan (2014)

(D2N2 Local Economic Partnership)

D2N2's vision is to become a more prosperous, better connected, and increasingly competitive and resilient economy, at the heart of the UK economy, making a leading contribution to the UK's advanced manufacturing and life sciences sectors and generating significant export earnings for UK plc. It will create a D2N2 which provides a great place to live, work and invest.

D2N2's Growth Strategy 2013-2023 set out the target – to support the creation of an additional 55,000 private sector employee jobs in D2N2 by 2023, shifting the balance to more private sector jobs. Every action proposed in the Strategic Economic Plan will help it to move towards this target, by inspiring economic growth and supporting firms to innovate, invest, export, grow and create sustainable jobs.

The Plan highlights a number of challenges including:

- Access to funding to support business formation and growth.
- Low levels of enterprise and entrepreneurship.
- Underinvestment in innovation and research & development, with knock-on effects for productivity.
- A lack of co-ordinated financial support and expertise available to SMEs looking to develop business growth and improvement plans.
- Too many young people leaving education without the skills and aptitudes sought by employers.
- The subject and career choices made by young people, with many not being sufficiently well-informed about the potential employment opportunities open to them within the D2N2 area, and the requirements for entry and progression.
- Difficulties in retaining the graduates produced each year by D2N2's Universities, and attracting back those young people who leave the area to go to University elsewhere in the country.

- Unwillingness/inability of businesses to invest in workforce training.
- Lack of investment in workforce planning by companies in a consistent and co-ordinated way.
- Shortcomings in connectivity, including local and strategic road and rail links.
- The need for significant levels of investment in transport and access improvements to bring forward some of D2N2's key commercial and housing development sites and address wider connectivity barriers.
- The need to improve access to town/local centres in order to improve their economic vitality and maintain and enhance them as local employment and retail areas.
- Investment is needed to overcome constraints to the regeneration of critical sites.
- The uncertainty over future returns which prevents commercial investment in employment sites and premises, particularly in smaller developments and rural locations.
- Housing barriers including accommodating the population and household growth expected across D2N2 over the next ten years, particularly in the south and east of the area.
- Ensuring that all parts of D2N2 are able to benefit from improvements in broadband connectivity.

The Plan states that D2N2 will invest in five strategic priorities:

Business support and access to finance

D2N2 has a large and diverse business base across a wide range of sectors, from a high number of self-employed people and microenterprises (particularly in some of the rural parts of the region), to major Tier 1 manufacturers with global supply chains. In order to achieve its ambition for employment growth, it needs to grow and strengthen all parts of its business base across rural and urban areas, and support increased productivity, higher levels of enterprise, increased investment and entry into new markets. This theme has close links to the innovation and employment and skills themes. Improving the skills of the workforce and future workforce will make an important contribution to business success, and it wishes to re-shape education and training provision in D2N2 to meet business needs. Its innovation priorities include the provision of innovation-focussed business support, including skills for innovation, R&D support, grants and finance and the development of business and practitioner networks.

Innovation

To support a step change in innovation levels amongst D2N2 companies, and ensure businesses can find out about and access innovation support through their preferred route. D2N2 will increase business competitiveness through investment in innovation, commercialisation of credible ideas and new product development in its priority sectors and high growth companies, exploiting its research strengths and expertise through knowledge transfer. It will de-mystify innovation for the local SME base and ensure that businesses in all sectors have the opportunity to benefit from innovation in products and processes that strengthen their competitive position.

Employment and skills

D2N2 is committed to increasing the number of jobs within the economy and ensuring that its businesses can access the skilled workers they need, both now and in the future. It will strongly support interventions to increase employment and skills at all levels and across the D2N2 area, recognising the need both for higher level skills but also for entry-level and employability skills to ensure people are able to access employment opportunities and progress within the labour market, including capital investment to ensure Further Education facilities provide an environment in which the skills needed to drive economic growth can be obtained.

- Develop sector growth agreements to ensure clear ownership and responsibilities for investment, ICT, labour market intelligence and impact measures.
- Improve business leadership, management skills and training to increase productivity and performance.
- Promote/develop apprenticeships and traineeships to achieve higher level skills and improve social mobility.
- Foster enterprise and the characteristics of entrepreneurial behaviour, career adaptability and resilience.
- Raise the viability of and access to careers insights and specialist careers support for young people and adults to raise aspirations, participation, retention and achievement in learning and work.
- Promote graduate recruitment and facilitate graduate retention in the region.

Infrastructure for economic growth

- Unlock creation of new jobs through delivery of employment growth areas, with interventions to improve transport accessibility and connectivity, tackle flood risk and ensure utility provision to maximise the attractiveness of each site, particularly to growing businesses in its priority sectors.
- Accelerate completion of new housing to support growth by ensuring that there is a good supply of labour in close proximity, who can travel in economically and environmentally sustainable ways, and mitigate the effects of additional travel in its faster growing areas.
- Provide efficient and resilient transport networks to support business competitiveness, unlock city growth, address people's accessibility needs and enhance the quality of its places.
- Enhance a high quality of life in the area to sustain D2N2 as a great place to live, work and invest.

Housing and regeneration

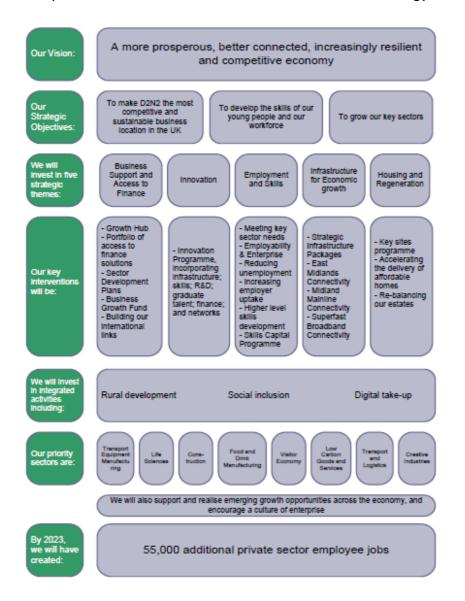
Accelerate completion of new housing to support growth in D2N2, ensuring this is supported by green infrastructure and multi-modal solutions to encourage sustainable travel and mitigate the effects of additional travel in its faster-growing areas.

D2N2's eight priority sectors are:

- Transport equipment manufacturing
- Life sciences

- Construction
- Food and drink manufacturing
- Visitor economy
- Low carbon goods and services
- Transport and logistics
- Creative industries

Beneath the Strategic Economic Plan are a series of documents including Sector Strategies & Action Plans, policies addressing specific issues such as the Employability Framework and programmes for particular funding streams for example the D2N2 EU Structural and Investment Fund Strategy 2014-2020.



Driving Faster Economic Growth – Derby & Derbyshire Economic Framework (2014)

(D2 Derby & Derbyshire Joint Committee for Economic Prosperity)

The Framework identifies five main areas for targeted interventions at a local level over and above those proposed by the Derby & Derbyshire partners, in order to

secure significant improvement in economic development, regeneration and transport:

- Supporting our People: Skills creating a 21st Century Guildhall.
- Shaping our Place: Route to Work delivering improvements to public transport networks and transport infrastructure.
- Shaping our Place: Homes more affordable homes in the right place to meet local needs and create sustainable communities.
- Supporting our Business: Securing more and better paid jobs for local people.
- Financing the Future: Enabling improvement innovation and creativity in securing increased investment and flexibility to support growth.

Derbyshire Economic Strategy Statement (2014)

(Derbyshire Economic Partnership)

The Statement sets out an economic vision for Derbyshire: Supporting economic growth in tomorrow's Derbyshire: preserving what makes the County special and promoting activity that is inclusive to all regardless of geography or economic disadvantage.

The Statement sets out an analysis of Derbyshire's key strengths, assets, challenges and opportunities together with a framework for growth based upon three Strategic Themes:

- Boosting investment and place-making particularly in relation to digital connectivity and infrastructure investment, unlocking development potential, attracting inward investment and increasing the vitality of towns.
- Fostering enterprise and business growth particularly in relation to entrepreneurship, productivity and both the visitor and rural economy.
- Creating the workforce to support growth particularly in relation to skills, increasing the range and connectivity of opportunities and tackling disadvantage.

In addition to the thirteen Strategic Objectives set out above, a series of 'must do' interventions are identified to kick-start growth in Derbyshire:

Boosting Investment and Place Making:

- Deliver broadband provision.
- Develop and deliver a pipeline of transport infrastructure projects.
- Unlock smaller employment and housing sites.

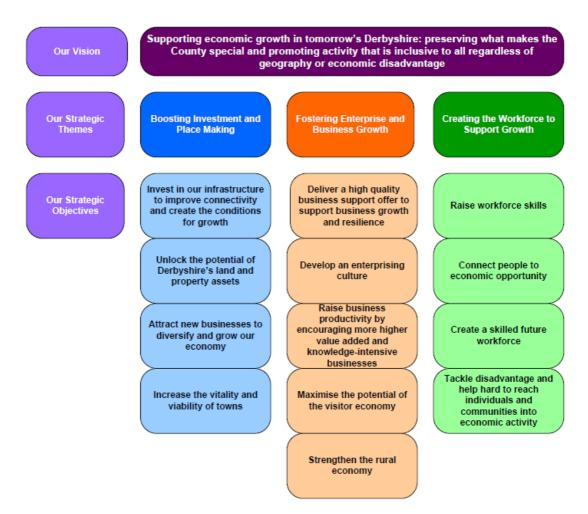
Fostering Enterprise and Business Growth:

- Support business growth through high quality business support.
- Address high level skills gaps.
- Support the traditional manufacturing sector to move towards higher value added activities.
- Maximise growth in micro and small businesses.

Creating the Workforce to Support Growth:

- Raise the employability skills of young people.
- Engage with employers and providers to address skills shortages.

 Ensure all have access to employment and opportunities regardless of location or economic circumstances.



South Derbyshire, along with Amber Valley and Erewash districts fall within the strategy's 'South Zone', which is described as follows: The Zone has a relatively buoyant economy with considerable growth potential, particularly within high value added activities and supply chain development. The Zone is an area of engineering excellence in the aerospace, rail and automotive sectors. The location of Derby is an important asset and the area has a mutually beneficial relationship with the city in terms of flows of goods, labour and services. It is an attractive place to live and has a relatively affluent and highly skilled workforce although with some pockets of disadvantage and a slightly ageing population. The Zone will be an important location for housing and employment growth.

The National Forest Strategy 2014-2024

(National Forest Company)

By 2024, The National Forest will be a transformed landscape across 200 square miles of the heart of England: Enjoyed by everyone; Economically vibrant; Celebrated for its quality; and, Sustainable into the future. Key objectives for the Forest (2014-2019):

- Forest cover is increasing and, at the same time, forest sites are wellmanaged for tree health, climate change, people, beauty and biodiversity.
- The woodland economy grows in line with the maturing forest and sustains good management.
- An emerging visitor destination is promoted and nationally recognised.
- The National Forest brand is adopted widely.
- People from all backgrounds enjoy the Forest more readily and experience it as a place for their health and well-being.
- It matures as a national exemplar, a centre of excellence, a test bed for research.

The National Forest – Destination Plan 2015-25 Situation Report/ Development Gap Analysis

(AMION Consulting Limited)

A new visitor destination plan for The National Forest is currently under development, the aim is that The National Forest will develop a reputation for offering a stunning range of attractions, activities and places to stay for everyone, in the UK's most accessible woodland setting. Tourism in the Forest has grown rapidly over the last ten years, the challenge over the next decade is to move from the current position of an 'emerging' destination to become a 'recognised' destination.

The study highlights four potential important opportunities:

- Focus on genuine strengths (eg. outdoor activities and attractions).
- Focus on core customers (eg. young families and 50+ adults).
- Focus on large scale investment (eg. targeting major leisure attractions and accommodation).
- Exploit the existing assets (eg. refreshing existing attractions and maximising key visitor markets).

Six routes are proposed to get there:

- Accommodation development (eg. attracting a major family activity holiday park).
- Visitor attraction and activity development (eg. attract major commercial leisure partners).
- Event development (eg. encourage 'footloose' events such as cycling events to the Forest).
- Marketing and information (eg. strengthen the Forest's online presence).
- Place development (eg. develop `visitor hubs'- towns with a range of tourism facilities).
- Underpinning activities (eg. business support, public transport, and the food & drink network).

Sustainable Community Strategy for South Derbyshire 2009-2029 – Fit for the Future

(South Derbyshire Partnership)

The Partnership's vision is of "a dynamic South Derbyshire, able to seize opportunities to develop successful communities, whilst respecting and enhancing the varied character and environment of our fast growing District". The Strategy is divided into five themes, including 'Sustainable Development', which aims to achieve "Successful existing and new communities which meet the population's needs and aspirations":

Adequate, appropriate and affordable housing for all, in well-served communities:

- Seek housing growth that is accompanied by the provision of appropriate services and supporting infrastructure.
- Address development and economic issues through cross-border working wherever appropriate.

Improved transport solutions for those without a car and enhanced access for those with a car:

- Pursue joined up transport solutions that are accessible to all communities.
- Seek to enhance the accessibility of local centres, including parking facilities.

Sustainable employment and support for people to access the skills required:

- Bring employers, business support organisations and education and training providers together to co-ordinate and focus their activities.
- Improve accessibility for all to education, training and related support.
- Enhance progression routes for learners at all levels.
- Promote the retention and re-attraction of graduates to the area.

A robust and diverse economy, resistant to downturns and providing a strong base for sustainable growth:

- Co-ordinate the supply of land and property with investment and business support activities.
- Work with East Staffordshire Borough Council to identify and develop cross boundary economic opportunities arising from key strategic locations in East Staffordshire and South Derbyshire.
- Maximise the potential of The National Forest to support growth in tourism and the woodland economy.

High quality development that minimises the impact on the environment:

- Develop sub-regional approaches to tourism-related activities.
- Take opportunities to implement environmental improvements alongside growth.

Corporate Plan 2016-2021

(South Derbyshire District Council)

The District Council's vision is: "Making South Derbyshire a better place to live, work and visit". Activities are grouped into three themes, underpinned by outcomes:

- Progress encouraging inward investment and tourism opportunities: Economic development; Inward investment; The National Forest; Tourism; and, Town centres.
- People keeping residents happy, healthy and safe: Education and training; Health; Independent Living; Recycling; and, Protect the vulnerable.
- Place creating vibrant communities to meet residents' needs: Environmental services; Housing; Leisure and culture; Safe and secure; and, Planning.

• Outcomes – work that underpins all of our activities: Financial health; Good governance; Customer focus; Equality and diversity; Environmental standards; A skilled workforce; and, Democracy.

Key aims under the three themes are as follows:

Progress

- Work to attract further inward investment.
- Unlock development potential and ensure the continuing growth of vibrant town centres.
- Work to maximise the employment, training and leisure uses of the The National Forest by residents and increase the visitor spend by tourists.
- Help to influence and develop the infrastructure for economic growth.
- Provide business support and promote innovation and access to finance, including in rural areas.

People

- Enable people to live independently.
- Developing the workforce of South Derbyshire to support growth in relation to aspirations, employability, skills and travel to work.
- Protect and help support the most vulnerable, including those affected by financial challenges.
- Use existing tools and powers to take appropriate crime enforcement action.
- Increase levels of participation in sport, health, environmental and physical activities.
- Reduce the amount of waste sent to landfill.

Place

- Facilitate and deliver a range of integrated and sustainable housing and community infrastructure.
- Enhance understanding of the planning process.
- Help maintain low crime and anti-social behaviour levels in the District.
- Connect with our communities, helping them feel safe and secure.
- Support provision of cultural facilities and activities throughout the District.
- Deliver services that keep the District clean and healthy.

South Derbyshire Local Plan – Part 1 (2016)

(South Derbyshire District Council)

Local Plan Strategic Objectives:

- 1. To ensure future development is locally distinctive and environmentally, socially and economically sustainable through the achievement of design excellence, addressing the causes and effects of climate change and reducing waste and pollution.
- 2. To ensure the needs of an ageing population, and a higher than average proportion of younger people, are recognised in shaping all aspects of our communities.
- 3. To enable, support and promote a robust and diverse economy, resistant to downturns and providing a strong base for sustainable growth which respects environmental limits and safeguards natural resources.

- 4. To ensure the District's housing stock is decent, suitable and affordable, meets community need and is balanced with access to employment opportunities.
- 5. To ensure our communities are safe, clean, vibrant, active and healthy.
- 6. To ensure sustainable living and working in urban and rural communities.
- 7. To reduce the need to travel and to encourage necessary travel to be by sustainable modes of transport, providing access to jobs, shopping, leisure, services and facilities from all parts of the District.
- 8. To ensure the social, physical and green infrastructure needed to support strong growth levels is provided at an appropriate time and made accessible to our communities.
- 9. To respect and enhance the varied character, landscape, cultural, heritage and natural environment of our fast growing District.
- 10. To make the most of the economic, social and environmental opportunities presented by the District's central location within The National Forest and promote the continued growth of the local tourism and leisure offer across the whole of the District.
- 11. To make optimum use of previously developed and under-used land and bring empty and derelict buildings into reuse subject to wider sustainability considerations.
- 12. To enhance and develop the role of Swadlincote town centre and its wider urban area as a focus for living, working, shopping and leisure.
- 13. To ensure growth in South Derbyshire is co-ordinated with development in adjoining areas both within and outside the Derby Housing Market Area.

Swadlincote Town Centre Vision & Strategy (2012)

(South Derbyshire District Council)

The Vision for Swadlincote is of a dynamic town centre where new investment will complement a unique heritage. The Vision for the town centre provides the basis for the collaboration of public, private and voluntary/community sectors in the pursuit of an enhanced town centre. There is scope for significant retail, leisure, office and residential development with substantial sites available within and adjacent to the town centre. Similarly, there is potential to recapture spending that is currently 'leaking' to neighbouring centres and to create employment locally, through support for the town centre and its businesses. As such, the Vision for the town centre continues to focus on developing the following three Areas for Action:

- 1. Promotion
- 2. Economic Restructuring
- 3. Design

Action Plan - the following actions pursued by the public, private and voluntary/ community sectors working in partnership will contribute to the realisation of the Vision:

Townscape

- Protect heritage
- Enhance the public realm
- Maintain the environment

Movement

- Improve signage
- Pursue innovative transport solutions
- Identify additional parking
- Improve access
- Promote community safety

Investment

- Attract investment
- Develop the market
- Encourage more events
- Support business development
- Market the town
- Renew public facilities
- Invest in visitor attractions

Appendix 5: Statistical Overview

Growth

The lowest level at which growth data is normally available is for South & West Derbyshire (NUTS 3), which covers the local authority areas of South Derbyshire, Amber Valley, Derbyshire Dales, Erewash and High Peak. South & West Derbyshire has been ranked third fastest growing areas in the UK by Gross Value Added (GVA) with a staggering growth rate of 23% in GVA over the period 2009-13, more than double the national average increase of 9% (behind Derby 1st and East Derbyshire 2nd) (UHY Hacker Young, 2015). Table 1 sets out the GVA for South & West Derbyshire since 2010, highlighting that GVA has risen steadily, closing the gap with the UK average.

NUTS 3 South & West Derbyshire	2010	2011	2012	2013	2014
GVA (£ million)	7,749	8,296	8,548	9,112	9,447
GVA per head of population (£ million)	15,814	16,869	17,306	18,367	18,931
GVA per head index (UK=100)	72.4	75.5	75.5	77.3	76.9

Table 1: Gross Value Added (GVA) for South & West Derbyshire (2010-14)

Source: Regional Gross Value Added (Income Approach) NUTS3 Tables (ONS), December 2015

South & West Derbyshire has the second highest labour productivity (GVA per hour worked) within the East Midlands and was only 1% below the UK average in 2014. Table 2 shows that GVA per filled job has grown by 28% in the period 2010-14 whilst the UK average has only increased by 10%.

NUTS 3 South & West Derbyshire	2010	2011	2012	2013	2014
per hour worked (£)	25.3	26.4	25.7	29.3	31.2
per filled job (£)	37,796	39,462	39,386	44,806	48,263

Source: NUTS3 Tables (ONS) March 2016

The South Derbyshire economy was founded on agriculture, mining and manufacturing. Although the restructure of British industry over the past 30 years has impacted strongly on the District's economic base, today the manufacturing sector still provides around a quarter of the jobs locally – three times the national average. Following the national decline of heavy industry the District's economy has shown flexibility and the ability to diversify to include a wide range of industries.

The 'Where Growth Happens' study (Grant Thornton, 2015) used statistical analysis to identify 'High Growth' and 'Dynamic' areas. South Derbyshire was identified as experiencing high levels of economic and social growth, based upon growth in jobs, business and population. However, dynamism was reported to be low, based upon lower levels of knowledge workers and occupations, and business formations.

Business

There are 3,445 businesses based in South Derbyshire (Inter Departmental Business Register ONS), an increase of 325 businesses over the last five years. 90% of businesses in South Derbyshire have less than ten employees (Table 3). The District has marginally more micro businesses and fewer small businesses than the regional average.

	South Derbyshire	South Derbyshire	East Midlands
Enterprises	(numbers)	(%)	(%)
Micro (0 to 9)	3,110	90.3	88.2
Small (10 to 49)	290	8.4	9.8
Medium (50 to 249)	30	0.9	1.7
Large (250+)	15	0.4	0.4
Total	3,445	-	-

Table 3: UK Business Counts (2014)

Source: Business Demography (ONS)

Micro (0 to 9 employees) businesses have risen by 10% over the period 2010-15. These figures provide an interesting insight into the entrepreneurial spirit that has helped drive the local economy over the past five years. In recent years, business births have seen unprecedented levels as more people view self-employment and starting out in business as a rewarding career choice. This has been coupled with the gradual gains in business survival rates (Figure 1), and assisted by the improving economic outlook and a range of helpful policy measures.

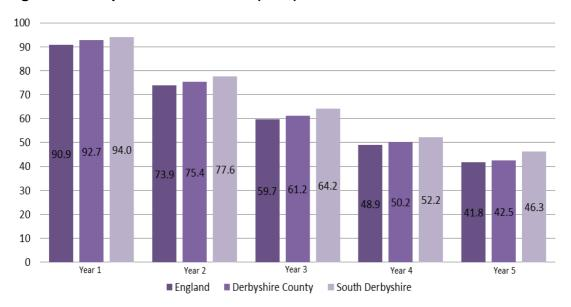
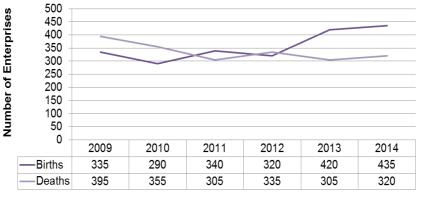


Figure 1: Enterprise Survival Rates (2014)

Source: Business Demography (ONS)

There has been a net increase of 115 (6.41%) in the business stock over the period 2009-14. This is demonstrated in Figure 2, which compares the number of enterprise births with the number of deaths in the District over the period from 2009 to 2014.

Figure 2: Enterprise Births and Deaths in South Derbyshire (2009-14)



Year

Source: Business Demography (ONS)

The local economy of South Derbyshire encompasses a broad range of businesses, with particular concentrations in the following sectors: Professional, scientific and technical; Construction; Agriculture, forestry and fishing; and Retail (Figure 3). It is notable that the 7% of businesses operating in Manufacturing employ a significant proportion of the total workforce.

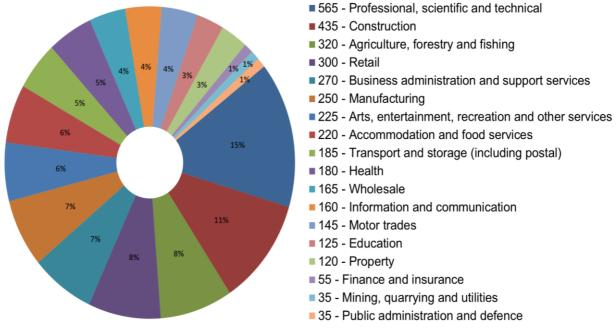


Figure 3: Businesses by Industry for South Derbyshire (2015)

Source: ONS (IDBR Local Units)

Key Employers in the District

South Derbyshire businesses with over 200 employees (excluding retail, health & social care and public sector) include:

Nestlé UK based in Hatton produces NESCAFÉ coffee products which is one of the world's most popular coffee brands.



Faccenda Foods is one of the UK's leading food companies. Its primary turkey

processing site is based in Scropton.



Roger Bullivant Limited based in

Swadlincote is a foundation engineering company specialising in the design and construction of foundations for all types of buildings and structures in all kinds of ground conditions.



The Keystone Group is the UK's largest steel lintel manufacturer and Europe's fastest growing roof window manufacturer, based in

Swadlincote.



JCB Power Systems is a world leader in diesel engine technology and innovation for

a diverse range of applications in the off highway equipment markets.



Futaba Industrial UK (FIUK) is a

Japanese automotive component manufacturer based at Dove Valley Business Park in Foston.



Toyota Motor Manufacturing (UK)

produces Auris and Avensis cars including hybrid versions at its Burnaston plant.



Brunel Healthcare the UK's leading manufacturer of vitamins, minerals and nutritional supplements. It specialises in private label and contract manufacture of shelf readv

goods for the global marketplace from its base in Swadlincote.



Dellner Woodville is a global supplier of engineered polymer solutions supplying market leading customers with safety critical polymer based components, composite materials and flexible fabrications worldwide.



Employment & Skills

29,300 people are employed in workplaces in South Derbyshire, over 75% of which are full-time positions. 24.3% of all employment is in manufacturing - this is demonstrated in Figure 4 and is three times the national average. Toyota accounts for around half of the 7,100 manufacturing jobs.

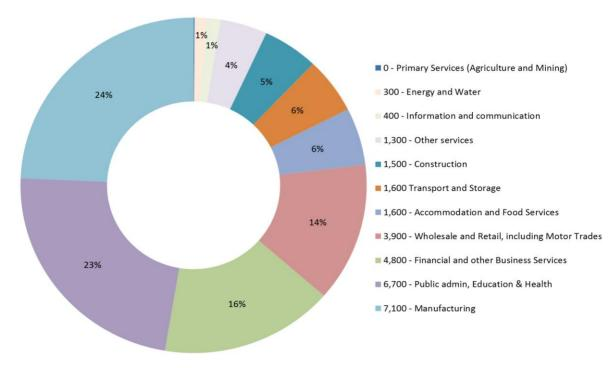


Figure 4: South Derbyshire Employment by Sector (2014)

Source: ONS business register and employment survey

Employment in Construction and Transport & Storage are also above regional averages. More than two thirds of jobs in South Derbyshire are in the service sector. In comparison with regional and national averages, many parts of the service sector are under-represented.

Research by Cambridge Econometrics (2015) forecasts that employment in South Derbyshire will rise over the period 2015-2030. Application of national sectoral trends indicates that jobs in the District in some industries such as Education will fall, whilst others will rise, such as Food & Drink, Motor Vehicles, Construction, Business Support Services, and Residential & Social.

Over the last five years South Derbyshire is one of only two districts in Derbyshire that has experienced a growth in the number of private sector jobs. Total employee jobs have also risen from 27,700 in 2009 to 29,300 in 2014 according to the ONS Business Register & Employment Survey 2014.

The District's population has also rapidly grown over the last decade and this is anticipated to continue. The population of South Derbyshire in 2014 was 98,400 of which there were 62,500 working aged persons (16-64 years) - this equated to 63.5% of the population, which is in line with the regional and national averages (ONS Population Estimates).

In the period April 2015-March 2016, there were 50,800 economically active people in South Derbyshire; Of these just 2.8% were estimated to be unemployed, compared with 5.1% for Great Britain (ONS Annual Population Survey).

47.0% of South Derbyshire residents are in a professional, associate professional or technical occupation, or are a manager, director or senior official (see Figure 5) – which is above the equivalent figure for the East Midlands at 41.3% and Great Britain at 44.6% (ONS Annual Population Survey, Apr 2015 – Mar 2016). Conversely the numbers in other occupational groups are slightly below average.

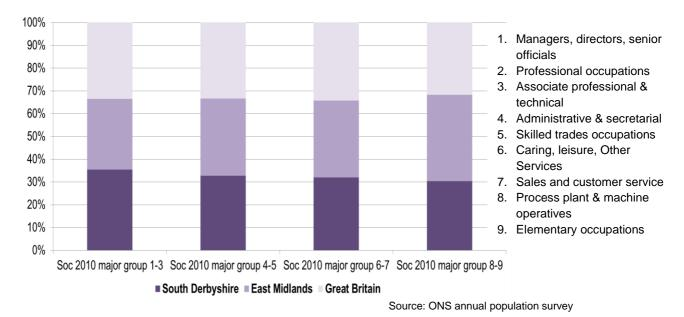


Figure 5: Employment by occupation (Apr 2015-Mar 2016)

Earnings of full-time workers in the District have increased by 4.75%, growing from £25,277 up to an average of £26,478 over the period 2010-15 (East Midlands average = £25,584 in 2015). However Figure 6 highlights that salary levels are below the national average.



Figure 6: Earnings by Workplace for South Derbyshire (2015)

South Derbyshire has consistently enjoyed lower levels of unemployment - this can be seen in Table 4, which compares the District's unemployment rate with that of neighbouring authorities and the East Midlands average.

	Jan to Dec 05	Jan to Dec 08	Jan to Dec 11	Jan to Dec 14
East Midlands	4.7%	5.9%	8.1%	5.2%
South Derbyshire	3.4%	4.2%	6.0%	3.8%
North West Leicestershire	3.3%	4.8%	6.3%	4.3%
Erewash	4.2%	5.9%	10.1%	5.6%
East Staffordshire	3.5%	4.9%	6.6%	4.3%
Derbyshire Dales	2.8%	3.4%	4.4%	2.9%
Derby	6.1%	6.5%	9.5%	6.9%
Amber Valley	3.9%	5.2%	8.5%	4.1%

Table 4: Unemployment for Rates Age 16 – 64 (2005-14)

Source: Office for National Statistics Annual Population Survey

Claimant Count unemployment at 0.6% (July 2016) is the second lowest in Derbyshire, and compares favourably with England at 1.7% (ONS, 2016). This represents 385 individuals resident in the District, with slightly higher concentrations in the Swadlincote urban area, though all wards are significantly below national levels. Levels of youth and long term unemployment are below national levels.

Total claimants of working-age benefits in South Derbyshire are notably below regional and national levels, with claimants of Job seekers, Employment & Support Allowance (ESA) and incapacity benefits, and Lone parents significantly below average (Table 5). More than half of working-age benefit claimants in South Derbyshire have an illness or disability and receive ESA or incapacity benefits. There are also significant numbers of Carers.

By statistical group	South Derbyshire (numbers)	South Derbyshire (%)	East Midlands (%)	Great Britain (%)
Total claimants	5,270	8.4	11.4	11.8
Job seekers	270	0.4	1.4	1.5
ESA and incapacity benefits	2,840	4.5	6.0	6.2
Lone parents	500	0.8	1.0	1.1
Carers	940	1.5	1.7	1.6
Others on income related benefits	100	0.2	0.2	0.2
Disabled	490	0.8	0.9	1.0
Bereaved	130	0.2	0.2	0.2
Main out-of-work benefits	3,710	5.9	8.6	9.0

Table 5: Working-Age Client Group – Main Benefit Claimants (February 2016)

Source: DWP benefit claimants - working age client group

Research by Sheffield Hallam University (2012) assessed unemployment in the official claimant count plus those on other benefits or out of the benefits system altogether. In April 2012 South Derbyshire had a Claimant Count of 2.4%, whilst so-called 'Real Unemployment' was estimated to be 6.5%. This compares with a Claimant Count of 4.0% and Real Unemployment of 8.8% for Great Britain. This hidden unemployment includes those with health problems who claim incapacity

benefits and are disproportionately concentrated in weaker economies, particularly those that experienced large scale job losses in the 1980s and 1990s from mining and manufacturing.

The 2011 Census (Table 6) revealed that slightly below average numbers of residents have no qualifications or have a highest qualification at Level 4 and above. Conversely, slightly above average numbers of residents have a highest qualification at Level 2, Apprenticeship or Level 3.

	South Derbys (%)	East Mids (%)	England (%)
No Qualifications	22.0	24.7	22.5
Highest Level of Qualification: Level 1 (GCSE Grades D-G)	14.1	13.9	13.3
Highest Level of Qualification: Level 2 (GCSE Grades A*-C)	16.6	15.6	15.2
Highest Level of Qualification: Apprenticeship	4.8	4.0	3.6
Highest Level of Qualification: Level 3 (AS and A Level)	12.8	12.9	12.4
Highest Level of Qualification: Level 4 and Above (HNC, Degree, etc)	26.0	23.6	27.4
Highest Level of Qualification: Other Qualification	3.7	5.3	5.7

Table 6: Qualifications of Residents in South Derbyshire (2011)

Source: Census

The ONS annual population survey 2015 is a less robust data source than the Census but indicates an improvement in working age skills in South Derbyshire particularly Level 2 (Intermediate / 5 or more GCSEs at grades A*-C) which is 10% above the average numbers for Great Britain (Figure 7).

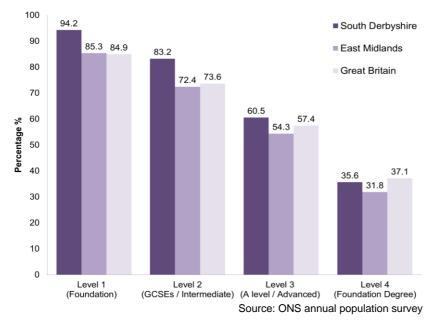


Figure 7: Qualifications of Residents (December 2015)

In 2013/14, 53.8% of South Derbyshire pupils achieved 5 or more A*-C GCSEs including Maths and English, this is statistically similar to the Derbyshire average (55.7%). The percentage of Early Years Foundation Stage pupils (Age 4-5 Years) achieving good development overall was 58.6% in South Derbyshire during 2013/14. This was similar to the Derbyshire average (61.3%). The percentage of Key Stage 2 children achieving level 4+ in reading, writing and maths in South Derbyshire during 2013/14 was 79.9% and was similar to the Derbyshire average of 82.3%.

The District generally has low levels of deprivation. The Indices of Deprivation (ID) combines a range of weighted statistics to compare areas. The ID 2015 reveals that South Derbyshire is ranked at 230 out of 326 local authority areas in England, where 1 is the most deprived (Table 7). The overall Indices of Deprivation is made up of a number of domains. South Derbyshire's poorer domain ranks are for Education, Skills & Training, Health Deprivation & Disability and Living Environment.

South Derbyshire has seen an improvement in its ranking between ID 2015 and the earlier ID 2010, indicating that it is now relatively less deprived. There are two Lower Super Output Areas (LSOAs) in South Derbyshire that fall in the ID 2015's 10-20% most deprived in England, these fall within the wards of Newhall & Stanton and Woodville (E01019863 and E01019842). The two LSOAs have moved slightly higher in the County rankings between ID 2010 and ID 2015, indicating that they have become relatively more deprived.

	Rank of Average Rank	Proportion of LSOAs in most deprived 10% nationally	Areas
Indices of Deprivation	230	0	
Domain:			
Income	229	0	
Employment	211	0.0172	008D - Newhall (Plummer Rd)
Education, Skills & Training	203	0.0517	007D - Upper Midway (Elmsleigh Dr) 007B - Midway (Chatsworth Rd) 013A - Goseley (Woodville Rd)
Health Deprivation & Disability	183	0	
Crime	241	0	
Barriers to Housing & Services	216	0.069	001D – Foston/Trusley 006A – Hartshorne/Ticknall 005A – Newton Solney/Bretby 004A – Elvaston/Shardlow
Living Environment	208	0	
Income Deprivation Affecting Children Index	225	0.0172	0013A – Goseley (Woodville Rd)
Income Deprivation Affecting Older People	217	0	

Table 7: Indices of Deprivation for South Derbyshire (2015)

NB. LSOA – Lower Super Output Area; Source: DCLG

Within the domains, parts of Newhall are in the 10% most deprived in England for Employment, and parts of Midway plus Goseley for Education, Skills & Training and

for Income Deprivation Affecting Children. Four rural areas are amongst the 10% most deprived in terms of Barriers to Housing & Services.

South Derbyshire has a Job Density of 0.54 (GB average is 0.82), revealing significant net out-commuting from the District and a dependence on employment in neighbouring areas (ONS, 2014), in particular Derby City, Staffordshire and Leicestershire. The northern part of the District falls into the travel to work area of Derby City whilst Swadlincote falls into the travel to work area for Burton.

The population of an area changes as people move in and out to work on a daily basis. For the workday populations the usual resident population is redistributed to their places of work, whilst those not in work are recorded at their usual residence. 2011 Census data shows that South Derbyshire District currently has a 20% decrease in population during the workday, whilst statistics for surrounding areas include increases within Derby City (6.3%) and East Staffordshire Borough (5.1%) (Barton Willmore, 2016).

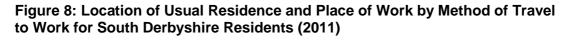
Over 70% of residents travel to work by car or van, which is well above the national average; Conversely less than 4% use public transport or taxi (Table 8). The average distance travelled is also higher. This reflects the rural nature of the area, limited public transport services and reliance upon employment in larger settlements outside the District. Levels of self-employment, which is often home-based, at 9.2% are similar to the national average of 9.8% (Census 2011).

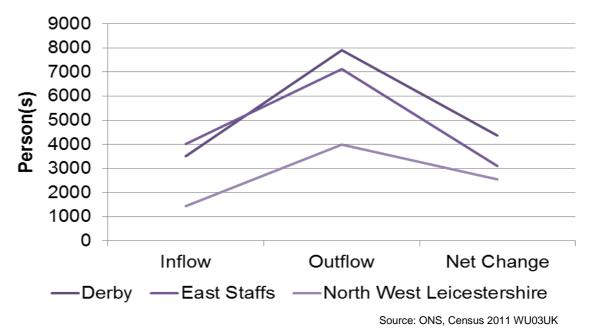
People travelling to work	South Derbyshire (%)	Derbyshire (%)	England (%)
Works mainly at or from home	10.8	10.5	10.4
By car or van	71.5	65.6	53.9
By public transport or taxi	3.6	6.6	16.4
By all other methods of travel	14.2	17.4	19.3
Average distance travelled (km)	16.4	15.2	14.9

Table 8: Method of Travel to Work by Car or Van Availability for SouthDerbyshire Residents (2011)

Source: Nomis ONS Census

In 2011, 28,253 people commuted out of the District for work and 14,322 people commuted into South Derbyshire - there is a net outflow of 13,931 workers. The key workplace destinations for residents were Derby, East Staffordshire and North West Leicestershire. This is demonstrated in Figure 8 (ONS, Census 2011 WU03UK - Location of usual residence and place of work by method of travel to work).





Appendix 6: Key Sectors

Table 9 sets out the occupation by industry of residents of South Derbyshire. This indicates that the proportion of employment in 'Agriculture, forestry and fishing', 'Energy, mining and water' and 'Manufacturing' have all declined over the period, though remain above national averages. Meanwhile employment in 'Construction' has grown marginally and in 'Services' significantly. It should be noted that the District has significant levels of out-commuting to neighbouring employment centres and therefore there are notable differences between the occupations of residents and the types of jobs located in the District.

Table 9: Occupation of Residents – Indicative Trends for South Derbyshire(1981-2011)

Economically Active Residents by Industry	South Derbyshire 1981 (%)	South Derbyshire 1991 (%)	South Derbyshire 2001 (%)	South Derbyshire 2011 (%)	England 2011 (%)
Agriculture, forestry and fishing	4.5	2.5	2.0	1.2	0.8
Energy, mining and water	14.0	10.6	1.4	1.9	1.5
Manufacturing	35.0	25.3	24.7	17.1	8.8
Construction	5.0	6.8	6.7	7.8	7.7
Services	41.6	54.4	65.2	71.9	81.3
Not stated	-	0.5	-	-	-

Source: Census

NB. This presents an indicative picture only - industry categories have been amended over time

There are some 3,800 business (ONS, 2015) operating in South Derbyshire encompassing a broad range of businesses (Table 10), with particular concentrations in the following sectors:

- Transport Equipment Manufacturing
- Construction
- Food and Drink
- Visitor Economy
- Transport and Logistics

Table 10: Jobs by Sector (2014)

	SIC	South Derbyshire (employee jobs)	South Derbyshire (%)	East Midlands (%)	Great Britain (%)
Primary Services (Agriculture and Mining)	A-B	0	0.1	0.3	0.4
Energy and Water	D-E	300	1.1	1.3	1.1
Manufacturing	С	7,100	24.3	12.9	8.5
Construction	F	1,500	5.2	4.4	4.5
Services:	G-S	20,300	69.2	81.1	85.6
Wholesale and Retail, including Motor Trades	G	3,900	13.4	17.1	15.9
Transport and Storage	Н	1,600	5.4	5.1	4.5
Accommodation and Food Services	Ι	1,600	5.5	5.8	7.1
Information and communication	J	400	1.3	2.4	4.1
Financial and other Business Services	K-N	4,800	16.2	19.7	22.2
Public admin, Education & Health	0-Q	6,700	23.0	26.8	27.4
Other services	R-S	1,300	4.4	4.2	4.4

Source: ONS business register and employment survey

Notes: % is a proportion of total employee jobs

Employee jobs excludes self-employed, government-supported trainees and HM Forces

Data excludes farm-based agriculture

It is notable that these sectors are not dissimilar to those identified by D2N2 for the Derby, Derbyshire and Nottingham and Nottinghamshire Local Enterprise Partnership. Each of these sectors has differing needs, requirements and prospects for the future – the following provides a brief overview:

Transport Equipment Manufacturing

- There are some 250 manufacturing businesses in South Derbyshire and whilst • employment in manufacturing nationally has fallen, the District continues to have one of the highest concentrations of employment in manufacturing in the country with over 7,000 workers. South Derbyshire may well face losses in the future amongst its traditional manufacturing and engineering businesses in the face of strengthening overseas competition. However, in the past this has been largely offset by growing production and employment elsewhere, particularly amongst the District's large and globally significant manufacturers and their extensive local supply chains, including those in neighbouring areas, such as Rolls Rovce and Bombardier in Derby and Jaguar Land Rover in the West Midlands. At the lower end of the supply chain, many SMEs provide products and services across a number of sectors. Enhancing supply chain development may create opportunities for both indigenous businesses and inward investment. Skills challenges are the number one issue for many businesses, with additional innovation support, more hands on business support and more accessible financial assistance amongst other concerns. The sector includes Toyota which opened at Burnaston in the early 1990s and now produces the award-winning Avensis and Auris models, including hybrid versions of the latter. The global Formula E teams (electric racing cars) and Norton Motorcycles are based just over the border at Donington Park Racing Circuit.
- Key businesses include: Dellner (rail vehicle components), Futaba Industrial (car components), Gibson Technology (racing engines and chassis), JCB Power Systems (diesel engines), Toyota Motor Manufacturing (car assembly), Sigma Components (aerospace components) and Trelleborg Sealing Solutions (airframe seals).

Construction

The District has a significant construction sector with over 400 companies employing 1,500 people, ranging from the domestic scale to those involved in major civil engineering projects. There are also numerous consultancy services, such as architects and structural engineers. The rapidly moving nature of the construction market and its sensitivity to broader national policy and economic circumstances are key considerations for the sector. Following the economic downturn, the sector has seen a dramatic upturn resulting in an increasing number of areas where the market is "overheating", with some larger construction companies operating at capacity and reporting skills and materials shortages. Burton & South Derbyshire College has recently opened a Construction Academy in Swadlincote focusing upon the sector's skills needs. Locally, the sector has benefited from high levels of house building, with the District having one of the fastest growing populations in the country. Many of the national and regional housebuilders are active in the area. The Local Plan for South Derbyshire anticipates further major growth within the District, including large scale new housing schemes, infrastructure

improvements and commercial development, which offers significant opportunities for the further growth of employment. The District benefits from the proximity of raw materials, such as aggregates extracted from the Trent Valley. In addition, South Derbyshire is also home to a number of large businesses manufacturing and distributing construction products, including leading innovators in their fields.

 Key businesses include: Bison Manufacturing (precast concrete products), Cemex (aggregates and concrete), Central Joinery (staircases), FAKRO (roof windows and loft ladders), Hanson Aggregates (materials), JB Kind Doors, Keystone Group (lintels, roof windows and masonry supports), Roger Bullivant (foundation engineering), Tarmac Building Products (plasters and renders) and TwoTwenty (staircases).

Food and Drink

- There are some 300 agricultural-related businesses in the District, the . majority of which are small family businesses typically with falling employment numbers. Agriculture and in particular smaller dairy farms are facing a period of change and uncertainty. Food and drink supply-chains are extremely complex, with the supermarkets typically playing a dominant role. Undoubtedly, farmers will increasingly face greater exposure to market forces and thus a higher degree of risk in the future. There is also the continuing threat of food and animal health scares. This is likely to fuel further diversification, aided locally by the woodland and visitor economy potential associated with The National Forest. This picture contrasts with growth in processing and retailing. Expansion of the Nestlé factory at Hatton has increased coffee production and the export of capsules for the Dolce Gusto home coffee machine. The food & drink industry suffers from a poor image against other career choices due to the perception that jobs are related to manual work in factories and on farms, which are low-paid with long hours. It is also particularly sensitive to increases in global food prices. Locally the sector includes suppliers of equipment and materials to the brewing industry in Burton upon Trent. The District's two superstores, including the recently extended Sainsbury's store in Swadlincote, are amongst its largest employers. Latterly, there has also been a growth in supermarket-owned convenience stores and discounters.
- Key businesses include: Able Engineering (stainless steel fabrication), Aldi (retail), Brunel Healthcare (vitamin and nutritional supplements), Muller Milk & Ingredients (milk processing), Elbar Worldwide (food production), Faccenda Foods (poultry processing), John Bowler Group (free range eggs), Lidl (retail), MUSK (process engineering), Nestlé (coffee), Sainsbury's (retail), and WM Morrisons (retail).

Visitor Economy

• The National Forest now supports almost 5,000 jobs in the tourism and leisure industry. This growth mirrors the national picture where since 2010 tourism has been the fastest growing sector in the UK in terms of employment. In South Derbyshire there are some 220 businesses providing accommodation and food services, together with a much larger number of businesses in associated retailing and service industries. There are a further 225 companies in the arts, entertainment, recreation and other services

sector. The area's visitor economy businesses are predominantly small, such as Bed & Breakfasts, but also include national chains such as Premier Inn and Prezzo. The development of The National Forest has been key to recent growth - in terms of visible planting, new public access opportunities and, in particular the creation of facilities such as Rosliston Forestry Centre. The marketing and promotion of The National Forest has undoubtedly given the area a national profile as a visitor destination and encouraged longer stays and greater visitor spending. Events play a key role in attracting visitors and raising the profile of the area. Mercia Marina at Willington on the Trent & Mersey Canal has been developed as a major attraction with restaurants, shops and cafés, whilst The Pipeworks has brought a cinema and additional food & drink outlets to Swadlincote. The National Forest Way is a new 75 mile long distance walking trail enabling visitors to explore the Forest. East Midlands Airport, which now has over 6,000 employees working for more than 80 companies located on or near the Airport, has created opportunities in customer service operations but also the potential for associated business tourism, accommodation provision and attraction of in-bound tourism. The Airport's masterplan envisages further growth in the coming years. Notably the sector includes significant public and voluntary/community sector enterprises.

 Key facilities include: Beehive Farm Woodland Lakes, Calke Abbey – National Trust, Days Inn Donington, Hotel Ibis Derby, Menzies Mickleover Court, Mercia Marina, Mercure Newton Park, Odeon Cinema, Premier Inn Bretby, Rosliston Forestry Centre, Sharpe's Pottery Museum, Swadlincote Golf Centre and Swadlincote Ski & Snowboard Centre.

Transport and Logistics

Logistics operations are commonly outsourced to specialist companies which then play a vital role in the success of other sectors transporting raw materials and finished goods. There are now some 185 businesses engaged in transport and storage in the District, employing approximately 1,600 people and ranging from independent couriers to multinational companies. This reflects South Derbyshire's location on an east-west axis (the A50) in the centre of the country's road network and in close proximity to East Midlands Airport. The Airport is the largest 'pure' cargo (freight or mail carried on dedicated aircraft) airport in the country. The District's central location and ability to offer extensive sites with direct access on to main routes, capable of accommodating large buildings and 24/7 operations, are crucial in being able to fulfil the widest possible range of logistic requirements. Demand for facilities close to major manufacturing outlets is anticipated to continue, together with larger warehouse units increasingly sought as distribution centre operations, driven by retailers seeking to rationalise their operations and serve the boom in online shopping with large facilities managed by third party logistics operators. Similarly for smaller operators the area offers the ability to efficiently serve the whole of the country from a single base. Locally, the logistics sector has benefited from the growth of manufacturers who outsource individual stages of production and/or operate Just-In-Time (JIT) manufacturing with minimal stock holding. Yusen Logistics, for example, operate a dedicated automotive in-bound logistics operation at Findern consolidating and sequencing materials prior to JIT delivery to Toyota. Key concerns for the sector include fuel costs, local road congestion, roadside

driver facilities, up-skilling along with associated costs (eg. HGV licences), and retaining a skilled workforce, in an increasingly skilled and technology-led sector.

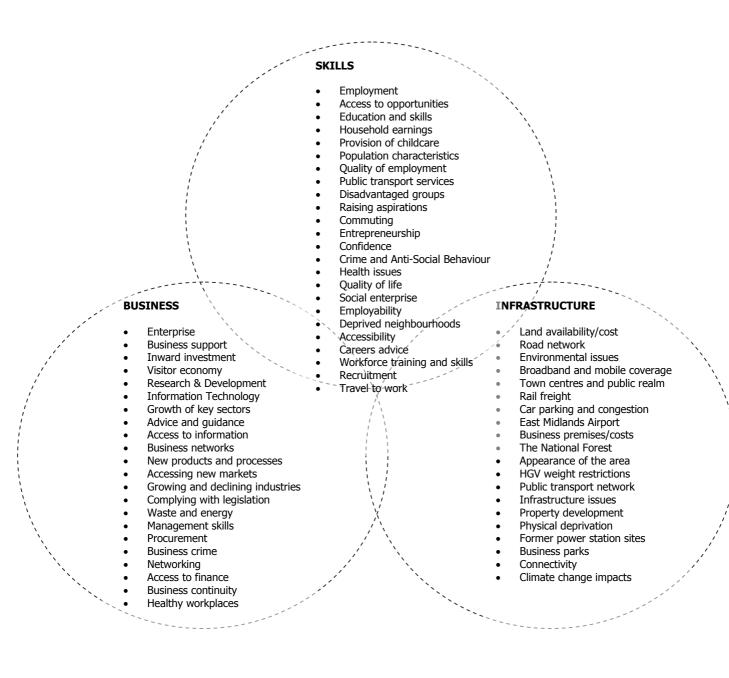
• Key businesses include: ATL (Ascott Transport Limited), Clipper Logistics, DG Light Haulage, Euro Car Parts, Jeffrey's Group/The Swain Group, Kuehne+Nagel Global Logistics, Multi Packaging Solutions, Polar Speed Thermologistics, TNT and Yusen Logistics.

Appendix 7: Strengths and Weaknesses

The key economic development issues identified through the research and consultation processes are summarised in Figure 9, grouped under the broad headings below and then considered in terms of strengths and weaknesses in the following tables:

- BUSINESS: Business support, access to finance & innovation
- SKILLS: Recruitment, employment & skills
- INFRASTRUCTURE: Infrastructure for economic growth

Figure 9: Inter-linkage of Business, Skills and Infrastructure Issues



Issues are summarised below. Further information is contained in a range of research documents, in particular:

- Derbyshire Local Economic Assessment (Derbyshire County Council, 2014)
- South Derbyshire 100 Business Survey (Groundwork and South Derbyshire District Council, 2015)
- The National Forest Economic Impact and Future Economic Potential (Genecon, 2014)

Business

Stre	ngths	We	eaknesses
 Fraction Fra	Presence of world-class businesses, including major nanufacturers and their associated networks of expertise and supply chain opportunities (eg. Toyota, JCB, Nestlé) ability to attract inward investment, drawing on proximity to the national road network, airports and existing major businesses Growing business sectors (eg business services, ogistics, wood-related, tourism) Proximity to Higher Education institutions with associated training and Research & Development apabilities Potential to further exploit the tourism opportunities associated with the District's waterways, in varticular the River Trent and Trent & Mersey Canal Predominance of small businesses indicating a potential for dynamism and employment creation A central UK location close to the cities/markets of Birmingham, Derby, Leicester and Nottingham Great potential in 'The National Forest' brand in erms of both visitor and inward investment narketing Companies often long-established and embedded in he area Businesses in The National Forest's visitor and woodland economies have the potential to create new employment opportunities in the countryside. Isage by visitors can also enhance the viability of ural services, such as Post Offices. Potential to target inward investment from companies in the supply chains of large local pusinesses (eg Rolls Royce, Bombardier) Proximity to Birmingham International and East Aidlands Airports, and the proposed HS2 station at oton and Strategic Rail Freight Interchange at Roxhill Proximity to Donington Park Racetrack, home to formula E (electric racing cars) and Norton Aotorcycles .ocation in the Midlands at the heart of the country's manufacturing industry	We	Dependence on traditional/vulnerable sectors, in particular manufacturing/engineering, which are competing in an increasingly competitive global environment; Need to increase diversity of economic base Declining employment in agriculture (and previously mining and power generation) based in rural areas A relatively narrow economic base, with limited evidence of new and growing sectors Challenges for businesses in complying with increasing (and frequently changing) legislation and regulation (eg. health & safety, environmental, planning, waste disposal, recycling and employment-related) Limited availability of conference, meeting and business training facilities, plus overnight accommodation for business visitors; Need to raise awareness of what is available Limited public financial assistance for business development, including premises, equipment and training (which is also complex/time consuming to access) Limited networking between businesses and with public agencies, including opportunities to foster research, development and innovation; Limited interventions that encourage knowledge transfer and spin-out activity; No business-to-business directory/website Limited support for research, innovation, patenting/protection of intellectual property and the development of new products and processes; No local focus for innovation activity Low levels of awareness, understanding and uptake of business support available (eg from DWP, Colleges, Planning, Environmental Health); No single source of information for all business support; Need for more effective ways of marketing services Shortcomings in the retail, leisure, entertainment and food & drink offer available within the District; Underdeveloped evening economy in Swadlincote High levels of competition in town centre retail due
• F t s	country's manufacturing industry Presence of large public and private organisations in the area creating opportunities for more local courcing of goods and services, and business for SMEs Potential to boost exporting, based upon the area's	•	High levels of competition in town centre retail due to the limited range of products and services offered; Limited passing trade opportunities due to pedestrianised zone Limited marketing of the area and what it has to offer visitors, businesses and investors
Ia • F N • E ii	arge manufacturing sector resence of local Universities, including Derby, Jottingham and Loughborough, where specialisms an be exploited to promote innovation Expansion of the East Midlands Enterprise Gateway mmediately to the east of the District, including levelopments at East Midlands Airport, Donington	•	Greater support is sought by businesses with issues such as marketing (including social media), networking and recycling/reducing waste and energy consumption (SD100) Lack of free/impartial advice to businesses on training matters Greater difficulty in accessing private finance for

 Park racing circuit and the M&S national distribution facility at East Midlands Distribution Centre A catalyst in The National Forest for a range of environmental and wood-based businesses (eg using wood chip for heating) 	 both start-ups and existing businesses wanting to grow following the economic downturn Limited access to information on sustainable modes of travel (eg car sharing) Need to manage the issues and impacts associated with climate change – climate projections for the 2020's for the East Midlands indicate: +1.3% Summer average temperature; -8% Summer average rainfall; and, +4% Winter average rainfall (Met Office)
--	---

Skills

Strengths	Weaknesses
 Strengths A young and growing population, together with access to a large labour market catchment in neighbouring areas (eg. Burton, Derby) The National Forest is an extensive recreation and leisure facility, with potential benefits for health and quality of life Low levels of crime compared with national averages Relatively affordable housing Planned further employment growth within the 	 Weaknesses Ability to secure higher quality employment and higher incomes constrained by skills levels Limited access to training opportunities/facilities within the District Limited expectations and aspirations, amongst some young people and some of working age Employability challenges/barriers to entering the workforce, including travel, childcare, attitudes/ commitment, 'a work ethic' and Basic Skills (literacy and numeracy)
 District (eg Dove Valley Park, Drakelow Park) and beyond (eg. Infinity Park, East Midlands Airport) Over 25% of firms intend to recruit additional staff over the next 12 months (SD 100) Local Plan anticipates for the period 2011-2028 some 12,618 new homes and an additional 53 bectares of employment land 	 Perceptions and fear of crime and disorder; Vandalism and anti-social behaviour Growing demands on local community facilities and services arising from population growth and an ageing population Dependence on the private car due to limitations in public transport convices and other sustainable
 hectares of employment land Lesser dependence on public sector employment where job numbers are expected to continue to decline Proximity to University Technical Colleges (UTCs) with relevant specialisms, including Derby (manufacturing & engineering) and Uttoxeter (engineering), plus East Midlands Airport Academy 	 public transport services and other sustainable modes of transport; Barriers to non-car owners Limited support for the development of social enterprises that can provide valuable pathways into the labour market Emerging affordable housing issues, especially in rural areas Changing/higher skill requirements associated with
 Proximity to Derby, Stephenson and Burton & South Derbyshire Colleges, with the latter now having a campus in Swadlincote (Construction Academy) Introduction of the D2N2 Employability Framework aiming to improve the employability and life skills of young people regardless of academic ability or career pathway 	 Changing/higher skill requirements associated with the District's changing business structure Limited support for vocational training provision Potential vulnerability in that a small number of manufacturing businesses employ a significant proportion of the workforce Employment in the nationally growing sectors, particularly services is underrepresented compared with the national average
	 Some evidence of skills shortages and recruitment difficulties (SD100) Mismatch in career aspirations and employment opportunities/growing sectors; Limited understanding of local economy/careers; Concerns regarding the quality of careers advice Mismatch between what education and training
	 Prismatch between what education and draining providers are delivering and the skills required by employers Out-commuting to higher skilled/waged employment, indicating a deficiency in the quantity and range of employment available locally; potentially a shortfall in knowledge occupations and knowledge intensive business activities Limited work experience opportunities for those in
	 education or unemployed, and for graduate placements Businesses lack confidence in school leavers who are perceived to have low standards/reliability/ commitment, poor attitudes, and lack the ability to work in teams or 'life' skills/interest in work – mismatch in the expectations of young people and of businesses; Limited understanding of young people's views
	 Business involvement in skills focuses on training for employees, typically in-house and most commonly induction – new staff, equipment, procedures (SD100) Limited engagement between employers and training providers, particularly SMEs whose needs often differ from those of larger employers Limited public transport services vital to access services and opportunities, especially in rural areas and to employment growth centres; Residents of

Swadlincote cannot readily access employment sites
along the A38/A50
 Concerns regarding social mobility through
education – the prospects of disadvantaged pupils
performing well at school and progressing to
university and professional occupations
 Little interaction between schools/colleges and local
companies; Need for more creative approaches to
work experience (eg guest speakers, visits, projects)
 Poor quality of secondary schools in Swadlincote –
in terms of overall effectiveness, all three are rated
as inadequate or requiring improvement (OFSTED,
2015)
 Limited delivery of enterprise/entrepreneurship
education in schools, colleges and universitiesNeed for assistance for those facing multiple
challenges to entering employment/self-
employment, including those on benefits other than
Jobseekers Allowance
 Need for support for older unemployed/retraining
mature workers with outdated or unaccredited skills,
or lacking IT skills
 Concerns regarding `in-work poverty' arising from
the relatively low growth in earnings; and
underemployment with workers in part-time roles
but wanting a full time position

Infrastructure

Chu	anatha	Westrosses
Str	engths	Weaknesses
•	District has outstanding communication links and accessibility to the national road network (A38, A42, A50, M1, M6 and M42); and rail network (NE/SW main line)	 Fast broadband connectivity is critically important to 24% of businesses (East Midlands Chamber); The internet was 'very important' to almost 60% of respondents, with internet speed/reliability and
•	Over 8.5 million trees have been planted in The National Forest, raising woodland cover from 6% to 20% and creating an attractive environment for businesses, residents and visitors	 mobile reception affecting over 70% of businesses (Melbourne Business Survey, 2015) A survey of businesses cited in the Derbyshire Local Economic Assessment found that only 10.8% of
•	Proximity to Birmingham International Airport and East Midlands Airport (a key European express freight hub) – increasingly important for global and knowledge-based businesses	 respondents felt that current provision of broadband in the County was very good (DCC, 2014) Limited supply of small and 'grow-on' workspace (units and offices), including managed
•	A range of development land often available at lower purchase/rental costs than in neighbouring areas Further major brownfield sites with potential for	accommodation on flexible terms with support available, and facilities to foster enterprise and innovation (eg incubation centre)
•	redevelopment, including the former power stations at Drakelow and Willington, and within the Woodville Regeneration Area	 Limited supply of large/modern retail premises available Little land available despite allocations in Local Plan; Design & build and freehold ownership constraints on some available amployment land; Limited
•	Significant development sites within the town centre with potential for retail, leisure, office and other commercial uses Major business parks currently under development	 on some available employment land; Limited availability of serviced plots; Limited provision for less intensive/attractive employment uses Little employment land available in the Swadlincote
	with outstanding transport links, a large workforce catchment, new site infrastructure and the capability to accommodate all sizes and types of business activity	 urban area Very low levels of commercial building construction throughout the economic downturn and beyond, leading to shortages of available vacant premises
•	79% of the District's businesses think that South Derbyshire is a good or excellent location for business; Just 4% think it is poor or very poor (SD 100)	 Loss of employment sites to housing and other uses Poor appearance of some business premises and parts of the District, especially within Swadlincote, including in centres and on highly visible arterial
•	High land prices and tight labour markets in the South East, South Midlands and the 'Golden Triangle' are encouraging large warehouse	routes; Need for financial assistance to improve older premisesLimited existing good quality office space and a lack
•	operators to consider locations further north The Pipeworks mixed use scheme in Swadlincote town centre as a landmark investment, including extensive additional free parking in the town centre	 of dedicated sites in attractive/accessible locations on which to promote new office development Congestion pinchpoints in both urban and rural areas, including key junctions such as the Clock
•	Disused or freight rail lines with the potential to be upgraded for freight or passenger use, such as The National Forest line ('Ivanhoe Line')	 Island in Woodville creating bottlenecks Constraints on business operation imposed by weight restrictions on HGVs in the District and
•	Unique visitor attractions (eg. The National Forest, Calke Abbey, Shardlow Inland Canal Port, Swadlincote Ski & Snowboard Centre) and industrial heritage (such as Sharpe's Pottery Museum)	 neighbouring areas; Restricted river crossings; Lack of secure HGV parking; Loading/delivery problems caused by poor parking No passenger rail links between Swadlincote and
•	Potential to reinstate the Derby & Sandiacre Canal and create a touring loop for visitors, linking Shardlow to the centre of Derby and accessing the	 other centres, including East Midlands Airport Poor bus and rail links between population centres and growing employment sites on the A38/A50
•	Derwent Mills World Heritage Site Advantages of South Derbyshire include central UK location, proximity to markets, access to/position in national road network, parking facilities for customers and employees, plus competitive	 Poor quality of parts of Swadlincote town centre, together with the public realm in some other areas Poor industrial estate signage in some areas Proximity of larger shopping centres in neighbouring areas Dear mix of rate it provision in town centre, including
•	premises costs and land availability (SD 100) Attractive rural areas and historical features; Heritage is a clear driver within the tourism offer of the District	 Poor mix of retail provision in town centre, including the market, with an emphasis on convenience shopping and a lack of national multiples Limited usage of non-road based forms of freight
•	Proposals being developed to address congestion issues including the River Trent crossing at Walton and Clock Island at Woodville	 movement, including both rail and waterway Limited public investment in infrastructure, including transport
•	Designation of an Enterprise Zone at Infinity Park Derby immediately to the north of the District, including an innovation centre Assistance available to developers seeking to unlock	 Poor highway maintenance (roads and paths) and reinstatement by utility companies Parking for customers and clients at capacity at peak times in centres
	brownfield sites in the form of desktop site assessments to identify redevelopment costs and	Limited parking for customers and clients in centres and on industrial estates across the District

 constraints Proposals for the creation of 'greenways' - multi- user routes for walkers, cyclists, horse riders and those with mobility difficulties – that will improve accessibility and contribute to the development of tourism infrastructure and The National Forest Introduction of Article 4 Direction for Swadlincote town centre and Conservation Areas elsewhere to protect the historic townscape 	 Poor signage of settlements, business parks and visitor attractions Poor broadband connections (and high costs) in some areas with significant improvements needed; Poor mobile phone coverage in some areas; Need to lobby/raise awareness of needs Limited tourist facilities and visitor accommodation (hotels and other provision) with which to maximise the potential of The National Forest and East Midlands Airport Limited provision for sustainable modes of transport such as buses, cycling and walking, along with suitable facilities (eg workplace showers, secure cycle storage); Need for more incentives/assistance for businesses Challenges in lowering emissions (eg CO2), whilst undergoing high levels of growth Need for more safe cycle routes to encourage cycling by both commuters and residents/visitors to The National Forest Flood risk is a concern in many parts of the District with agricultural businesses, transport infrastructure and utility provision typically most vulnerable Cumulative impact of industrial/economic activity on air quality (Air Quality Updating & Screening Assessment for SDDC, 2015)
--	---

Appendix 8: Strategy Implementation

The Role of the District Council

South Derbyshire District Council is involved in a range of economic development activities that directly contribute to the development of the local economy and workforce of the District. These include the following:

- Attracting inward investment attracting businesses and employment to the District through the promotion of the area and available sites and properties, together with the provision of assistance to investors.
- Providing sites and premises for employment including through maintaining a commercial property portfolio, providing assistance with premises improvements and, as the local planning authority, identifying sites for future employment development.
- Attracting visitors attracting visitors from the UK and overseas to South Derbyshire and The National Forest by promoting the area to potential visitors and securing improvements to visitor facilities, such as country parks and town centres, in order to increase visitor spending with local businesses.
- Supporting business development promoting available assistance and providing support to local businesses directly and through the development of sector or issue-based initiatives.
- Providing visitor information informing visitors about events, attractions and accommodation in South Derbyshire and The National Forest, principally through the operation of an accredited Tourist Information Centre.
- Implementing economic development initiatives providing services or delivering projects that enhance the local economy, for example developing the workforce, overcoming barriers to employment or improving the physical environment of the District, both directly and in partnership with other organisations.
- Undertaking research, feasibility studies and project development, and providing support to partnerships, to build an evidence base in order to secure financial resources and enable economic development initiatives that contribute to the above activities, thereby benefiting the District, its residents and businesses.

It should be noted that the District Council also provides a range of other services and functions that contribute to the quality of life and attractiveness of the area as a place to live, work and visit. These include the following:

- undertaking heritage conservation and protection;
- street cleansing and landscape maintenance;
- provision of parks, sports and leisure facilities;
- operation of the Neighbourhood Warden scheme; and,
- maintaining and managing Council homes.

Further the Government is pursuing a number of policies which aim to incentivise local authorities to proactively support the growth of the local economy in their area.

The Role of the Strategy

The function of this Economic Development Strategy is to set out an understanding of the economic challenges and opportunities currently facing South Derbyshire and to put forward a vision for the further development of the District's economy. The Strategy will also contribute to the development of other key policies, including the Local Plan.

Whilst the production of the Strategy has been led by the District Council, it sets out a common understanding and vision that has emerged from research and consultation with all interested parties. Further, it describes a vision that cannot be delivered by the District Council alone – it will require the commitment of the numerous partner organisations operating in the District, including businesses, public bodies and voluntary/community sector organisations. These organisations come together as the South Derbyshire Partnership.

Implementation of the Strategy

The actions of the Economic Development Strategy are expressed as Ambitions. This reflects the fact that the majority are dependent upon the joint commitment of the public, private and voluntary/community sector organisations operating in South Derbyshire. In some instances, they will also be dependent on securing external funding. Equally, their achievement will directly contribute to the aims of strategies including D2N2's Strategic Economic Plan and the Derbyshire Economic Strategy Statement.

Whilst some of the actions envisaged are core activities of the District Council, the majority will be undertaken in partnership with other organisations. As such, the key delivery vehicle for the implementation of the Economic Development Strategy will be through the South Derbyshire Partnership.

South Derbyshire Partnership

The South Derbyshire Partnership is a single non-statutory, multi-agency body, which aligns with the local authority boundaries, and aims to bring together at a local level the different parts of the public, private, voluntary and community sectors. The Partnership is key to tackling deep seated, multi-faceted problems, requiring a range of responses and co-ordinated action from different bodies.

The Economic Development Strategy is closely aligned with the South Derbyshire Partnership's Community Strategy and Action Plan and will be a key influence on the Partnership's future policies and priorities.

The South Derbyshire Partnership has a Board and a number of theme groups, including the 'Sustainable Development Group'. This Group is charged with promoting the economic development of South Derbyshire. As an overarching body, it aims to co-ordinate the activities of other local, sub-regional and national agencies and partnerships contributing to the economic development of the District. It also aims to raise awareness of issues in South Derbyshire amongst key agencies, in

order to attract external funding and other support. Membership of the Sustainable Development Group includes public agencies such as the Department of Work & Pensions (Swadlincote Jobcentre plus), business representatives such as the Chambers and voluntary/community organisations such as South Derbyshire Council for Voluntary Service.

Monitoring

In terms of actions specific to the District Council, these will be implemented and monitored through the performance management procedures for the Corporate Plan and Service Plans. Actions being taken forward by the South Derbyshire Partnership will be overseen through the performance procedures for its annual Action Plan.